GRADUATE OUTCOMES WISCONSIN TECHNICAL COLLEGE SYSTEM Job Placement And Employment Data For 2019 Graduates

OUTCOMES REPORT FOR 2019 GRADUATES

PUBLISHED MAY 2020



WISCONSIN TECHNICAL COLLEGE SYSTEM

4622 UNIVERSITY AVENUE MADISON, WISCONSIN 53705

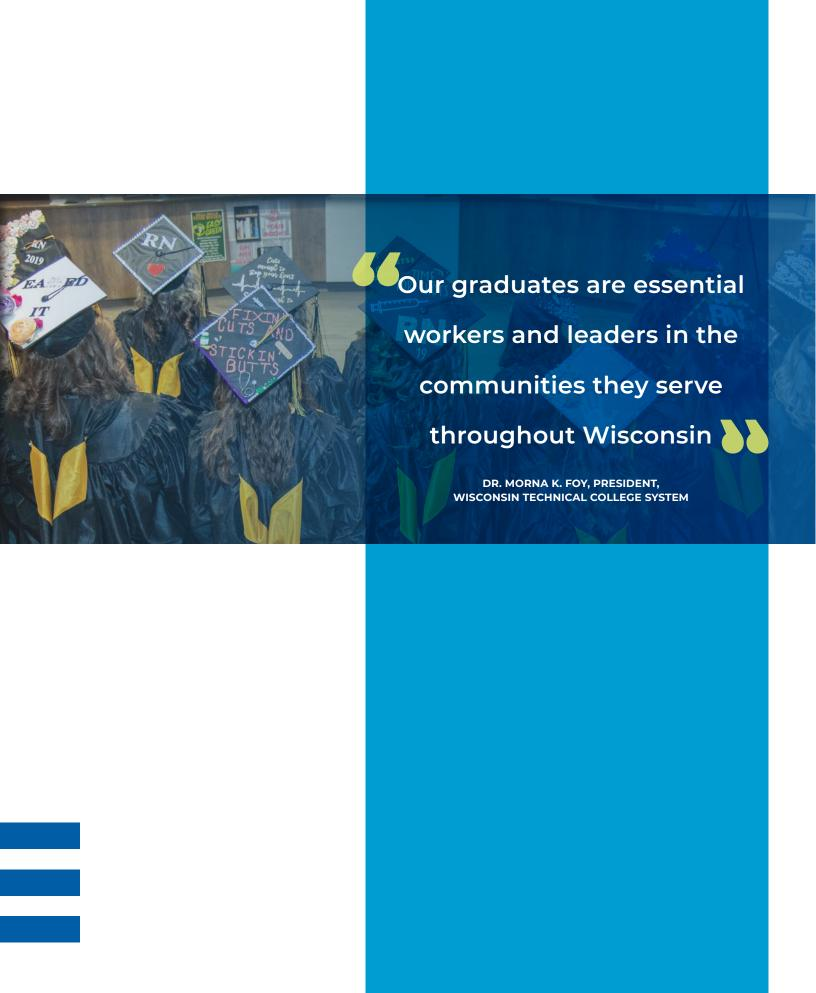


TABLE OF CONTENTS

02	HIC	GHLIGHTS: OUTCOMES FOR 2019 GRADUATES
04	DE	MOGRAPHIC COMPOSITION OF 2019 GRADUATES
06	AP	PENDIX A: GRADUATE OUTCOMES BY CAREER CLUSTER
	06	Agriculture, Food and Natural Resources
	08	Architecture and Construction
	10	Arts, A/V Technology and Communications
	12	Business, Management and Administration
	14	Education and Training
	16	Finance
	18	Health Science
	20	Hospitality and Tourism
	22	Human Services
	24	Information Technology (IT)
	26	Law, Public Safety, Corrections and Security
	28	Manufacturing
	30	Marketing, Sales and Service
	32	Science, Technology, Engineering and Mathematics
	34	Transportation, Distribution and Logistics
	36	General Education and Grand Totals For All Career Clusters
37	AP	PENDIX B: METHODOLOGY & DEFINITIONS
38	AP	PENDIX C: SURVEY INSTRUMENT

Access this report online: wtcsystem.edu/about-us/resources-publications

39 INDEX TO DATA TABLES

If you have questions regarding the information in this report, contact hilary.barker@wtcsystem.edu



HIGHLIGHTS

OUTCOMES FOR 2019 GRADUATES

Wisconsin's technical colleges provide leading-edge instruction that increases the economic vitality of students, employers, and communities throughout Wisconsin.

The result is that our students routinely find employment before or shortly after graduation, including 93% of 2019 graduates in the labor force reporting they were employed within six months of graduation.

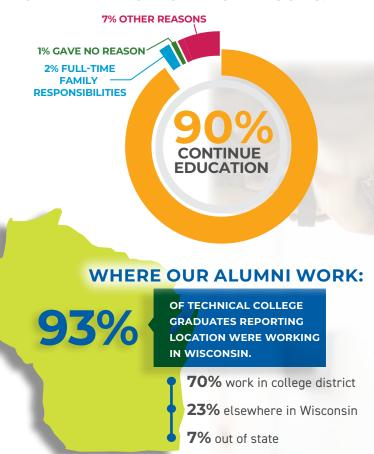


GRADUATE EMPLOYMENT:

OF 2019 GRADUATES IN A JOB RELATED TO THE TRAINING THEY RECEIVED

Of the 16,662 graduates responding to our survey, 10,468 were in the labor force. Of those, 93% were employed within six months of graduation, and 81% were in a job related to their training.

THOSE NOT IN THE LABOR FORCE CITED THE FOLLOWING REASONS:



MEDIAN SALARY

6 months after graduation **FOR ALL DEGREES**

20K

\$42,006

50K

SALARY

BY CREDENTIAL TYPE
FOR
2019 GRADUATES

\$45,756

MEDIAN SALARY FOR ASSOCIATE DEGREE

\$41,555

MEDIAN SALARY FOR TWO-YEAR DIPLOMA

\$38,230

MEDIAN SALARY FOR ONE-YEAR DIPLOMA

\$37,398

MEDIAN SALARY FOR SHORT-TERM DIPLOMA

Innovate. Inspire. Transform.

Our colleges serve every economic sector and region of the state, developing individuals into experts and entrepreneurs who deliver an immediate, local economic impact.

We offer over 500 industry-driven programs in essential sectors like health care, protective services, skilled trades, transportation and logistics, information technology, agriculture, manufacturing, business and more. We are also proven providers of customized instruction and technical assistance for a wide variety of industries.

MEDIAN SALARIES BY CAREER CLUSTER FOR 2019 GRADUATES



Access this report online: wtcsystem.edu/about-us/resources-publications

DEMOGRAPHIC COMPOSITION OF 2019 GRADUATES

Wisconsin technical college students are diverse, fully representing the communities served by the colleges.

DEMOGRAPHICS BY CREDENTIAL TYPE

DEGREE GRANTED	Male	Female	N/R	Total	American Indian	Asian American	Black	Hispanic	Pacific Islander	White	Multi Ethnic	N/R
ASSOCIATE DEGREE	3,663	5,607	25	9,295	69	361	418	564	8	7,494	193	188
LIBERAL ARTS	209	299	*	509	*	27	44	67	0	332	22	13
SHORT-TERM TECHNICAL DIPLOMA	3,129	7,339	77	10,545	118	343	607	776	15	8,030	223	433
ONE-YEAR TECHNICAL DIPLOMA	2,214	2,697	21	4,932	56	187	299	377	*	3,818	95	97
TWO-YEAR TECHNICAL DIPLOMA	483	26	*	512	*	14	*	23	0	454	5	8
TOTAL	9,698	15,968	127	25,793	251	932	1,372	1,807	26	20,128	538	739
PERCENT OF TOTAL	37.6%	61.9%	0.5%	100.0%	1.0%	3.6%	5.3%	7.0%	0.1%	78.0%	2.1%	2.9%

* Indicates there were less than 5 reported N/R means "Not Reported"

DEMOGRAPHICS BY CAREER CLUSTER

CAREER CLUSTER	Male	Female	N/R	Total	American Indian	Asian American	Black	Hispanic	Pacific Islander	White	Multi Ethnic	N/R
AGRICULTURE, FOOD AND NATURAL RESOURCES	240	224	*	466	*	*	*	13	0	430	5	14
ARCHITECTURE AND CONSTRUCTION	896	81	*	981	13	18	100	69	*	741	18	20
ARTS, AUDIOVISUAL TECHNOLOGY AND COMMUNICATIONS	210	263	0	473	*	17	34	37	0	357	16	11
BUSINESS, MANAGEMENT AND ADMINISTRATION	552	1,428	9	1,989	33	76	115	136	*	1,539	46	42
EDUCATION AND TRAINING	15	518	*	535	*	22	49	58	*	384	13	5
FINANCE	197	590	0	787	8	53	24	50	*	629	14	7
HEALTH SCIENCES	1,182	9,732	66	10,980	94	394	520	800	11	8,563	240	358
HOSPITALITY AND TOURISM	160	259	*	421	5	18	57	29	*	283	13	15
HUMAN SERVICES	83	564	*	649	8	14	128	70	*	395	16	17
INFORMATION TECHNOLOGY	1,051	206	6	1,263	8	94	60	78	*	969	27	26
LAW, PUBLIC SAFETY AND SECURITY	1,603	1,227	14	2,844	31	59	61	159	5	2,382	52	95
MANUFACTURING	1,510	113	10	1,633	18	52	62	73	0	1,352	24	52
MARKETING, SALES AND SERVICE	134	227	*	364	7	7	19	26	0	289	7	9
SCIENCE, TECHNOLOGY, ENGINEERING AND MATHEMATICS	449	79	*	529	*	37	17	38	0	409	11	16
TRANSPORTATION, DISTRIBUTION AND LOGISTICS	1,154	133	5	1,292	16	42	78	103	0	1,003	14	36
NOT OTHERWISE ASSIGNED	262	324	*	587	*	27	47	68	0	403	22	16
TOTAL	9,698	15,968	127	25,793	251	932	1,372	1,807	26	20,128	538	739
PERCENT OF TOTAL	37.6%	61.9%	0.5%	100.0%	1.0%	3.6%	5.3%	7.0%	0.1%	78.0%	2.1%	2.9%

* Indicates there were less than 5 reported N/R means "Not Reported"

DEMOGRAPHICS BY AGE

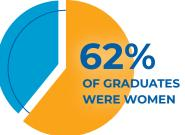
AGE RANGE (IN YEARS)	< 15	16-19	20-24	25-29	30-34	35-44	45-54	55-64	65 +	N/R	Totals
NUMBER	163	6,999	7,657	3,974	2,454	2,772	1,343	395	28	8	25,793
PERCENTAGE	0.63%	27.14%	29.69%	15.41%	9.51%	10.75%	5.21%	1.53%	0.11%	0.03%	100.00%

N/R means "Not Reported"





MORE THAN 1/3 **OF 2019 GRADUATES WERE OLDER THAN** 24 YEARS OLD.



20% OF 2019 GRADUATES WERE PEOPLE OF COLOR **EXCEEDING THE PROPORTION**

FOR WISCONSIN'S POPULATION

REASONS FOR ATTENDING:



APPENDIX A: GRADUATE OUTCOMES BY CAREER CLUSTER



AGRICULTURE, FOOD & **NATURAL RESOURCES**


Production, processing, marketing, distribution, financing, and development of agricultural commodities and resources including food, fiber, wood products, natural resources, horticulture, and other plant and animal products and resources

		No. Of Graduates	No. Of Responses				Unemployed Seeking		ved Related edian Wage	
PROGRAM TITLE	Program Number	Gra	Res	In Labor Force	Employed	Employed Related	Unen	Hourly	Annually	Avg Hrs/ Week
ASSOCIATE DEGREE										
HORTICULTURE	10-001-1	18	12	9	8 (89%)	8 (100%)	1	\$15.00	\$31,198	43
LANDSCAPE HORTICULTURE	10-001-4	16	10	9	9 (100%)	8 (89%)	0	\$17.50	\$37,801	41
ARBORICULTURE/URBAN FORESTRY TECHNICIAN	10-001-5	7	6	6	6 (100%)	6 (100%)	0	\$17.20	\$44,717	46
AGRICULTURE POWER EQUIPMENT	10-003-2	11	8	8	8 (100%)	8 (100%)	0	\$20.00	\$51,996	49
AGRI-BUSINESS/SCIENCE TECHNOLOGY	10-006-2	33	31	21	20 (95%)	15 (75%)	1	\$15.50	\$36,319	48
AGRISCIENCE TECHNICIAN	10-006-3	*	*	*	*	*	*	*	*	*
AGRI-BUSINESS	10-006-4	5	3	3	3 (100%)	2 (67%)	0	*	*	35
AGRIBUSINESS SCIENCE & TECHNOLOGY - AGRONOMY	10-006-5	11	8	6	6 (100%)	6 (100%)	0	\$14.20	\$34,837	48
AGRIBUSINESS SCIENCE & TECHNOLOGY - ANIMAL SCIENCE	10-006-6	15	14	12	11 (92%)	8 (73%)	1	\$13.38	\$31,295	47
AGRIBUSINESS SCIENCE & TECHNOLOGY - AGBUS MGMT	10-006-7	*	*	*	*	*	*	*	*	*
NATURAL RESOURCES TECHNICIAN	10-057-1	26	15	13	13 (100%)	10 (77%)	0	\$18.00	\$37,770	42
WILDLAND FIREFIGHTER	10-058-1	*	*	*	*	*	*	*	*	*
AGRICULTURAL EQUIPMENT TECHNOLOGY	10-070-1	6	5	5	5 (100%)	4 (80%)	0	\$18.24	\$54,018	53
AGRICULTURE POWER EQUIPMENT	10-070-2	*	*	*	*	*	*	*	*	*
SUSTAINABLE FOOD & AGRICULTURE SYSTEMS	10-090-3	6	6	5	4 (80%)	1 (25%)	1	*	*	42
FARM PRODUCTION - DAIRY SCIENCE	10-090-5	5	5	5	5 (100%)	5 (100%)	0	\$12.77	\$27,843	45
VETERINARY TECHNICIAN	10-091-1	58	39	38	36 (95%)	34 (94%)	2	\$14.48	\$30,366	39
DAIRY SCIENCE	10-091-4	9	5	2	2 (100%)	2 (100%)	0	*	*	45
VETERINARY SCIENCE	10-091-6	17	14	9	8 (89%)	7 (88%)	1	\$11.50	\$23,918	38
ANIMAL SCIENCE MANAGEMENT	10-091-7	9	5	5	5 (100%)	4 (80%)	0	\$16.09	\$46,000	51
CROP SCIENCE	10-093-1	*	*	*	*	*	*	*	*	*
PRECISION AGRONOMY MANAGEMENT	10-093-9	11	5	4	4 (100%)	4 (100%)	0	\$16.50	\$41,597	46
ENOLOGY	10-320-2	*	*	*	*	*	*	*	*	*
WIND ENERGY TECHNOLOGY	10-482-1	5	3	2	2 (100%)	1 (50%)	0	*	*	0

Continued on next page...

		No. Of Graduates	No. Of Responses				Unemployed Seeking		ved Related edian Wage	
PROGRAM TITLE	Program Number	Gra	Res	In Labor Force	Employed	Employed Related	Unem	Hourly	Annually	Avg Hrs/ Week
ENVIRONMENTAL HEALTH & WATER QUALITY TECHNOLOGY	10-506-1	7	3	3	3 (100%)	3 (100%)	0	\$15.50	\$38,607	47
ENVIRONMENTAL ENGINEERING - WASTE & WATER TECH	10-506-2	11	6	5	5 (100%)	3 (60%)	0	\$15.75	\$36,397	43
LABORATORY SCIENCE TECHNICIAN	10-506-4	7	5	4	4 (100%)	4 (100%)	0	\$17.82	\$38,061	41
WATER QUALITY TECHNOLOGY	10-527-2	5	4	4	4 (100%)	4 (100%)	0	\$25.00	\$55,586	43
ASSOCIATE DEGREE	TOTAL	309	218	184	177 (96%)	151 (85%)	7	\$16.00	\$35,357	44
TWO-YEAR TECHNICAL DIPLOMA	101712	007	2.0		.,, (,,,,,	(0070)	,	ψ.σ.σσ	φοσίουν	
HORTICULTURE/LANDSCAPE SPECIALIST	32-001-2	*	*	*	*	*	*	*	*	*
AGRICULTURAL POWER & EQUIPMENT TECHNICIAN	32-070-1	25	23	21	21 (100%)	17 (81%)	0	\$16.25	\$40,479	47
FARM OPERATIONS & MANAGEMENT - DAIRY	32-080-3	*	*	*	*	*	*	*	*	*
FARM OPERATIONS & MANAGEMENT - AG MECHANICS	32-080-4	*	*	*	*	*	*	*	*	*
TWO-YEAR TECHNICAL DIPLOMA	TOTAL	34	29	25	25 (100%)	21 (84%)	0	\$16.00	\$39,777	46
ONE-YEAR TECHNICAL DIPLOMA										
HORTICULTURE TECHNICIAN	31-001-1	17	13	4	4 (100%)	4 (100%)	0	*	*	*
LANDSCAPE HORTICULTURE TECHNICIAN	31-001-5	10	9	8	8 (100%)	5 (62%)	0	\$15.87	\$34,317	43
AGRICULTURE EQUIPMENT SERVICE TECHNICIAN	31-003-2	8	5	5	5 (100%)	4 (80%)	0	\$15.50	\$39,257	51
AGRIBUSINESS SPECIALIST	31-006-1	*	*	*	*	*	*	*	*	*
AGRICULTURE TECHNICIAN	31-006-2	*	*	*	*	*	*	*	*	*
AGRIBUSINESS AGRONOMY TECHNICIAN	31-006-4	5	3	1	1 (100%)	1 (100%)	0	*	*	65
AGRIBUSINESS DAIRY TECHNICIAN	31-006-5	*	*	*	*	*	*	*	*	*
AGRIBUSINESS MANAGEMENT TECHNICIAN	31-006-6	*	*	*	*	*	*	*	*	*
PRECISION AGRICULTURE TECHNICIAN	31-006-7	*	*	*	*	*	*	*	*	*
AGRICULTURE EQUIPMENT TECHNICIAN	31-070-4	5	4	2	1 (50%)	1 (100%)	1	*	*	50
FARM OPERATIONS & MANAGEMENT - DAIRY TECHNICIAN	31-080-3	4	1	0	0 (0%)	0 (0%)	0	*	*	*
FARM OPERATION	31-080-4	11	8	7	7 (100%)	7 (100%)	0	\$15.00	\$38,000	53
FARM OPERATIONS & MANAGEMENT - CROP OPERATIONS	31-080-6	*	*	*	*	*	*	*	*	*
AGRONOMY	31-090-4	*	*	*	*	*	*	*	*	*
DAIRY SCIENCE	31-090-5	4	4	1	0 (0%)	0 (0%)	1	*	*	*
DAIRY HERD MANAGEMENT	31-091-1	10	7	3	2 (67%)	1 (50%)	1	*	*	*
LIVESTOCK TECHNICIAN	31-091-4	7	7	1	1 (100%)	1 (100%)	0	*	*	*
AGRONOMY TECHNICIAN	31-093-3	*	*	*	*	*	*	*	*	*
LABORATORY SCIENCE ASSISTANT	31-506-1	*	*	*	*	*	*	*	*	*
ONE-YEAR TECHNICAL DIPLOMA	TOTAL	100	70	40	37 (92%)	29 (78%)	3	\$16.50	\$40,000	51
SHORT-TERM TECHNICAL DIPLOMA										
FARM BUSINESS & PRODUCTION MANAGEMENT	30-090-1	22	13	13	13 (100%)	13 (100%)	0	\$10.31	\$36,000	67
AGRICULTURE SYSTEMS MANAGEMENT	30-090-3	*	*	*	*	*	*	*	*	*
SHORT-TERM TECHNICAL DIPLOMA	TOTAL	23	14	14	14 (100%)	14 (100%)	0	\$10.99	\$32,000	64
AGRICULTURE, FOOD AND NATURAL RESOURCES	Cluster Total	466	331	263	253 (96%)	215 (85%)	10	\$16.00	\$36,865	46

^{*} Indicates fewer than 5 reported graduates or fewer than 3 graduates with reported wage information.



ARCHITECTURE AND CONSTRUCTION

Design, planning, management, building and maintenance of structures

		. Of ites	. Of ses				yed ing	Employ Me	ed Related dian Wage	
PROGRAM TITLE	Program Number	No. Of Graduates	No. Of Responses	In Labor Force	Employed	Employed Related	Unemployed Seeking	Hourly	Annually	Avg Hrs/ Week
ASSOCIATE DEGREE										
CONSTRUCTION MANAGEMENT - ELECTRICITY	10-455-1	*	*	*	*	*	*	*	*	*
CONSTRUCTION MANAGEMENT - CARPENTRY	10-455-2	*	*	*	*	*	*	*	*	*
CONSTRUCTION MANAGEMENT TECHNOLOGY	10-455-4	11	6	6	6 (100%)	6 (100%)	0	\$20.77	\$54,000	45
ENERGY MANAGEMENT TECHNOLOGY	10-481-3	*	*	*	*	*	*	*	*	*
BUILDING SCIENCE & ENERGY MANAGEMENT	10-481-5	5	3	2	2 (100%)	2 (100%)	0	*	*	40
RENEWABLE ENERGY TECHNICIAN	10-482-3	*	*	*	*	*	*	*	*	*
SOLAR ENERGY TECHNOLOGY	10-482-4	*	*	*	*	*	*	*	*	*
AIR COND, HTG & REFRIG TECHNOLOGY	10-601-1	56	32	25	25 (100%)	22 (88%)	0	\$21.00	\$48,044	43
GEOSPATIAL SURVERYING TECHNICIAN	10-607-7	*	*	*	*	*	*	*	*	*
ARCHITECTURAL TECHNOLOGY	10-614-1	53	39	31	27 (87%)	21 (78%)	4	\$20.00	\$45,380	43
PROTOTYPE & DESIGN TECHNICIAN	10-614-2	14	8	8	7 (88%)	6 (86%)	1	\$20.00	\$46,796	41
ARCHITECTURAL DESIGN & TECHNOLOGY	10-614-3	8	3	2	2 (100%)	2 (100%)	0	*	*	42
ARCHITECTURAL-COMMERCIAL DESIGN	10-614-4	6	5	5	5 (100%)	5 (100%)	0	\$20.00	\$40,557	39
ARCHITECTURAL DRAFTING/ CONSTRUCTION TECHNOLOGY	10-614-5	10	5	5	5 (100%)	4 (80%)	0	\$17.65	\$39,349	42
ARCHITECTURAL - STRUCTURAL ENGINEERING TECHNICIAN	10-614-6	9	4	3	2 (67%)	2 (100%)	1	*	*	0
ARCHITECTURAL STRUCTURAL DESIGN	10-614-7	8	8	8	8 (100%)	7 (88%)	0	\$22.00	\$49,396	43
ASSOCIATE DEGREE	TOTAL	195	126	106	99 (93%)	87 (88%)	7	\$20.00	\$45,756	43

Continued on next page...



		No. Of Graduates	No. Of Responses				Unemployed Seeking		/ed Related edian Wage	
PROGRAM TITLE	Program Number	9	Res	In Labor Force	Employed	Employed Related	Unen	Hourly	Annually	Avg Hrs/ Week
TWO-YEAR TECHNICAL DIPLOMA						<u> </u>			<u>'</u>	
CONSTRUCTION AND CABINETMAKING	32-410-2	9	8	7	7 (100%)	5 (71%)	0	\$18.00	\$39,309	41
HEATING, VENTILATION & AIR CONDITIONING/REFRIGERAT	32-601-1	10	7	7	7 (100%)	5 (71%)	0	\$23.50	\$64,345	46
TWO-YEAR TECHNICAL DIPLOMA	TOTAL	19	15	14	14 (100%)	10 (71%)	0	\$19.00	\$39,517	43
ONE-YEAR TECHNICAL DIPLOMA										
REFRIGERATION, AIR COND & HEATING SERVICE TECH	31-401-1	75	48	30	29 (97%)	26 (90%)	1	\$20.00	\$43,677	44
BRICKLAYING & MASONRY	31-408-1	*	*	*	*	*	*	*	*	*
MASONRY	31-408-2	8	6	5	5 (100%)	5 (100%)	0	\$20.46	\$54,502	52
ARCHITECTURAL WOODWORKING/ CABINETMAKING	31-409-1	*	*	*	*	*	*	*	*	*
CARPENTRY	31-410-1	31	15	12	11 (92%)	7 (64%)	1	\$16.50	\$37,635	45
WOOD TECH	31-410-2	18	12	9	9 (100%)	7 (78%)	0	\$16.30	\$33,537	40
RESIDENTIAL BUILDING	31-410-5	6	5	3	3 (100%)	3 (100%)	0	\$23.02	\$47,878	40
CONSTRUCTION & REMODELING	31-410-6	23	12	10	10 (100%)	10 (100%)	0	\$17.00	\$37,125	40
RESIDENTIAL BUILDING CONSTRUCTION	31-410-7	16	10	8	8 (100%)	7 (88%)	0	\$16.88	\$37,307	44
ELECTRICITY	31-413-1	73	40	29	25 (86%)	20 (80%)	4	\$15.17	\$32,154	41
ELECTRICAL POWER DISTRIBUTION	31-413-2	152	97	93	92 (99%)	74 (80%)	1	\$27.37	\$69,196	49
PREPARATORY PLUMBING	31-427-1	*	*	*	*	*	*	*	*	*
FACILITIES MAINTENANCE	31-443-2	7	4	3	3 (100%)	3 (100%)	0	\$27.00	\$63,175	45
BUILDING SERVICES	31-443-4	*	*	*	*	*	*	*	*	*
GAS UTILITY CONSTRUCTION & SERVICE	31-469-2	55	35	32	27 (84%)	19 (70%)	5	\$24.70	\$58,379	46
BUILDING TRADES - CARPENTRY	31-475-1	13	6	5	5 (100%)	4 (80%)	0	\$16.00	\$33,277	40
RESIDENTIAL CONSTRUCTION	31-475-3	21	12	8	8 (100%)	7 (88%)	0	\$17.75	\$36,917	41
UTILITY CONSTRUCTION INSTALLER	31-476-2	*	*	*	*	*	*	*	*	*
HVAC INSTALLATION TECHNICIAN	31-601-2	6	4	3	3 (100%)	2 (67%)	0	*	*	*
ONE-YEAR TECHNICAL DIPLOMA	TOTAL	514	313	255	241 (95%)	197 (82%)	14	\$21.64	\$51,996	46
SHORT-TERM TECHNICAL DIPLOMA HEATING/AIR CONDITIONING/ REFRIGERATION TECHNICIAN	30-401-2	*	*	*	*	*	*	*	*	*
RENEWABLE ENERGY	30-401-3	*	*	*	*	*	*	*	*	*
HVAC TECHNICAL DIPLOMA	30-401-4	9	6	6	6 (100%)	6 (100%)	0	\$18.00	\$41,597	41
BRICKLAYING/MASONRY	30-408-1	43	43	0	0 (0%)	0 (0%)	0	*	*	*
BRICKLAYING	30-408-2	10	8	7	7 (100%)	4 (57%)	0	\$17.04	\$38,318	45
CABINETMAKING/MILLWORK	30-409-2	17	17	1	1 (100%)	0 (0%)	0	*	*	*
CARPENTRY TECHNIQUES	30-410-2	7	3	1	1 (100%)	1 (100%)	0	*	*	45
CONSTRUCTION ESSENTIALS	30-410-3	34	20	9	8 (89%)	4 (50%)	1	\$18.91	\$39,330	40
ELECTRICITY	30-413-1	18	11	10	10 (100%)	10 (100%)	0	\$25.00	\$52,412	43
POWER ENGINEERING & BOILER OPERATOR	30-428-1	6	4	4	4 (100%)	2 (50%)	0	*	*	42
BUILDING MAINTENANCE & CONSTRUCTION	30-443-1	20	16	0	0 (0%)	0 (0%)	0	*	*	*
CONSTRUCTION TRADES TECHNICAL DIPLOMA	30-475-1	*	*	*	*	*	*	*	*	*
AUTOMATED BUILDING SYSTEMS	30-481-1	*	*	*	*	*	*	*	*	*
CUSTODIAL SERVICES	30-519-1	63	42	0	0 (0%)	0 (0%)	0	*	*	*
CONSTRUCTION TECHNOLOGIES	30-614-3	18	17	3	3 (100%)	3 (100%)	0	\$23.00	\$53,816	45
SHORT-TERM TECHNICAL DIPLOMA	TOTAL	253	195	49	47 (96%)	36 (77%)	2	\$23.00	\$51,622	42
ARCHITECTURE AND CONSTRUCTION	Cluster Total	981	649	424	401 (95%)	330 (82%)	23	\$21.00	\$48,876	44

^{*} Indicates fewer than 5 reported graduates or fewer than 3 graduates with reported wage information.



ARTS, A/V TECHNOLOGY, **AND COMMUNICATIONS**

Design, production, exhibition, performance, writing, and publishing of multimedia content, including visual and performing arts and design, journalism and entertainment services

QUICK FACTS

TOP PAYING PROGRAMS BY **MEDIAN ANNUAL SALARY:**

Animation \$66,639 Web & Digital Media Design \$47,500 \$45,000 Audio Production nterior Design \$37,437

PERCENTAGE OF GRADUATES WHOSE EMPLOYMENT WAS **RELATED TO THEIR TRAINING:**





		No. Of Graduates	No. Of Responses				Unemployed Seeking	Employed Related Median Wage		
PROGRAM TITLE	Program Number	Grac	Resp	In Labor Force	Employed	Employed Related	Unemp	Hourly	Annually	Avg Hrs/ Week
ASSOCIATE DEGREE										
GRAPHIC DESIGN	10-201-1	114	68	66	57 (86%)	44 (77%)	9	\$17.17	\$36,699	42
GRAPHIC AND WEB DESIGN	10-201-2	21	14	10	8 (80%)	5 (62%)	2	\$15.00	\$29,118	39
WEB & DIGITAL MEDIA DESIGN	10-201-3	11	7	7	6 (86%)	6 (100%)	1	\$22.84	\$47,500	40
PHOTOGRAPHY	10-203-1	16	10	8	5 (62%)	2 (40%)	3	*	*	*
PRINTING & PUBLISHING	10-204-1	*	*	*	*	*	*	*	*	*
GRAPHIC COMMUNICATION TECHNOLOGIES	10-204-2	9	6	4	4 (100%)	2 (50%)	0	*	*	40
GRAPHIC COMMUNICATIONS	10-204-3	28	12	8	7 (88%)	3 (43%)	1	*	*	*
VISUAL COMMUNICATION	10-206-1	13	5	5	4 (80%)	2 (50%)	1	*	*	40
INTERACTIVE MEDIA	10-206-3	*	*	*	*	*	*	*	*	*
INTERACTIVE MEDIA DESIGN	10-206-4	11	9	6	5 (83%)	2 (40%)	1	*	*	42
DIGITAL MEDIA TECHNOLOGY	10-206-5	24	16	14	13 (93%)	8 (62%)	1	\$14.50	\$35,000	56
MOBILE DESIGNER	10-206-6	*	*	*	*	*	*	*	*	*
ANIMATION	10-207-1	22	13	12	10 (83%)	3 (30%)	2	\$27.23	\$66,639	45
INTERIOR DESIGN	10-304-1	68	39	36	32 (89%)	28 (88%)	4	\$17.74	\$37,437	41
INTERIOR DESIGN - KITCHEN & BATH DESIGN	10-304-3	12	7	6	6 (100%)	6 (100%)	0	\$16.00	\$33,277	48
PROFESSIONAL COMMUNICATIONS	10-699-1	16	8	4	4 (100%)	2 (50%)	0	*	*	40
TELEVISION & VIDEO PRODUCTION	10-701-1	6	4	3	3 (100%)	3 (100%)	0	\$10.00	\$25,998	50
DIGITAL MEDIA PRODUCTION	10-701-2	*	*	*	*	*	*	*	*	*
E-PRODUCTION	10-701-3	9	3	2	2 (100%)	1 (50%)	0	*	*	*
AUDIO PRODUCTION	10-701-4	18	9	8	8 (100%)	7 (88%)	0	\$17.31	\$45,000	50
MUSIC OCCUPATIONS	10-805-1	*	*	*	*	*	*	*	*	*
ASSOCIATE DEGREE	TOTAL	412	234	202	176 (87%)	126 (72%)	26	\$17.00	\$36,397	43
ONE-YEAR TECHNICAL DIPLOMA										
PRODUCTION ARTIST	31-201-2	13	13	5	5 (100%)	1 (20%)	0	*	*	40
PHOTOGRAPHY	31-203-1	20	15	8	7 (88%)	5 (71%)	1	*	*	*
PRINTING	31-204-1	9	4	0	0 (0%)	0 (0%)	0	*	*	*
TELEVISION AND VIDEO FIELD PRODUCTION ASSISTANT	31-701-1	*	*	*	*	*	*	*	*	*
TELEVISION AND VIDEO STUDIO PRODUCTION ASSISTANT	31-701-2	*	*	*	*	*	*	*	*	*
VIDEO PRODUCTION	31-701-3	*	*	*	*	*	*	*	*	*
ONE-YEAR TECHNICAL DIPLOMA	TOTAL	46	33	14	13 (93%)	6 (46%)	1	\$23.00	\$47,836	40
SHORT-TERM TECHNICAL DIPLOMA										
GRAPHIC COMMUNICATION	30-201-1	*	*	*	*	*	*	*	*	*
DIGITAL IMAGING	30-203-1	7	2	2	1 (50%)	1 (100%)	1	*	*	*
AUDIO ENGINEER	30-701-1	7	4	4	4 (100%)	3 (75%)	0	*	*	*
SHORT-TERM TECHNICAL DIPLOMA	TOTAL	15	7	6	5 (83%)	4 (80%)	1	\$0.00	\$0	0
ARTS, AUDIOVISUAL TECHNOLOGY AND COMMUNICATIONS	Cluster Total	473	274	222	194 (87%)	136 (70%)	28	\$17.06	\$36,397	43

^{*} Indicates fewer than 5 reported graduates or fewer than 3 graduates with reported wage information.



BUSINESS, MANAGEMENT AND ADMINISTRATION

Planning, organization, direction and evaluation of business functions essential to efficient and productive business operations

		o. Of ates	o. Of				Employed Related Median Wage			
PROGRAM TITLE	Program Number	No. Of Graduates	No. Of Responses	In Labor Force	Employed	Employed Related	Unemployed Seeking	Hourly	Annually	Avg Hrs/ Week
ASSOCIATE DEGREE										
BUSINESS ANALYST	10-102-1	18	11	9	8 (89%)	8 (100%)	1	\$27.50	\$62,757	47
BUSINESS MANAGEMENT	10-102-3	841	479	395	368 (93%)	260 (71%)	27	\$18.00	\$38,435	42
LEGAL ADMINISTRATIVE PROFESSIONAL	10-106-3	*	*	*	*	*	*	*	*	*
MEDICAL ADMINISTRATIVE SPECIALIST	10-106-4	20	15	12	10 (83%)	5 (50%)	2	\$20.23	\$45,945	40
ADMINISTRATIVE PROFESSIONAL	10-106-6	139	105	94	87 (93%)	66 (76%)	7	\$16.77	\$34,577	40
HUMAN RESOURCES	10-116-1	200	109	92	82 (89%)	51 (62%)	10	\$18.00	\$37,437	40
HUMAN RESOURCE MANAGEMENT	10-116-2	48	39	38	38 (100%)	22 (58%)	0	\$20.19	\$42,845	42
SMALL BUSINESS ENTREPRENEURSHIP	10-145-1	14	8	3	3 (100%)	1 (33%)	0	*	*	*
HEALTH CARE BUSINESS SERVICES	10-160-1	19	11	7	6 (86%)	4 (67%)	1	\$17.38	\$36,501	45
MEDICAL ADMINISTRATIVE PROFESSIONAL	10-160-2	32	21	19	18 (95%)	14 (78%)	1	\$15.74	\$32,737	41
MEDICAL OFFICE MANAGEMENT	10-160-3	5	3	2	2 (100%)	2 (100%)	0	*	*	40
MEDICAL ADMINISTRATIVE SPECIALIST	10-160-4	12	7	7	7 (100%)	6 (86%)	0	\$16.50	\$34,317	41
MEDICAL ADMINISTRATIVE CODER	10-160-5	*	*	*	*	*	*	*	*	*
BROADCAST CAPTIONING	10-170-1	*	*	*	*	*	*	*	*	*
QUALITY MANAGEMENT	10-185-2	14	11	9	9 (100%)	7 (78%)	0	\$25.55	\$57,120	44
LEADERSHIP DEVELOPMENT	10-196-1	123	78	56	56 (100%)	45 (80%)	0	\$23.51	\$49,330	43
MANUFACTURING OPERATIONS MANAGEMENT	10-196-5	*	*	*	*	*	*	*	*	*
MANUFACTURING MANAGEMENT	10-623-5	6	3	3	3 (100%)	2 (67%)	0	*	*	47
ASSOCIATE DEGREE	TOTAL	1,499	905	750	701 (93%)	496 (71%)	49	\$18.00	\$38,542	42

Continued on next page...



		No. Of Graduates	No. Of Responses				Unemployed Seeking	Employed Related Median Wage		
PROGRAM TITLE	Program Number	Gra	Res	In Labor Force	Employed	Employed Related	Unem	Hourly	Annually	Avg Hrs/ Week
ONE-YEAR TECHNICAL DIPLOMA										
BUSINESS MANAGEMENT EMBEDDED DIPLOMA	31-102-3	15	8	7	7 (100%)	6 (86%)	0	\$20.00	\$41,597	40
BUSINESS OPERATIONS	31-102-4	53	46	7	7 (100%)	4 (57%)	0	\$23.32	\$54,568	43
BUSINESS SERVICES MANAGER	31-102-5	*	*	*	*	*	*	*	*	*
MANAGEMENT TRAINEE	31-102-7	33	25	14	14 (100%)	8 (57%)	0	\$20.00	\$41,597	41
OFFICE ASSISTANT	31-106-1	57	45	20	13 (65%)	12 (92%)	7	\$14.81	\$30,802	40
MEDICAL OFFICE SPECIALIST	31-106-2	*	*	*	*	*	*	*	*	*
ADMINISTRATIVE SUPPORT PROFESSIONAL	31-106-3	*	*	*	*	*	*	*	*	*
CLERICAL AIDE	31-106-4	*	*	*	*	*	*	*	*	*
MEDICAL BILLING	31-106-5	5	3	2	2 (100%)	0 (0%)	0	*	*	*
OFFICE SUPPORT SPECIALIST	31-106-8	14	11	8	8 (100%)	4 (50%)	0	\$17.75	\$35,747	39
HUMAN RESOURCES ASSISTANT	31-116-1	10	7	7	5 (71%)	3 (60%)	2	\$17.91	\$39,200	42
HUMAN RESOURCES AND PAYROLL GENERALIST	31-116-2	5	3	1	1 (100%)	1 (100%)	0	*	*	40
SMALL BUSINESS ENTREPRENEURSHIP	31-145-1	7	4	2	1 (50%)	0 (0%)	1	*	*	*
ENTREPRENEURSHIP	31-145-2	16	8	4	4 (100%)	1 (25%)	0	*	*	42
HEALTH OFFICE PROFESSIONAL	31-160-1	18	13	8	7 (88%)	3 (43%)	1	\$18.30	\$38,061	40
MEDICAL OFFICE ASSISTANT	31-160-2	8	6	3	3 (100%)	2 (67%)	0	*	*	38
MEDICAL OFFICE SPECIALIST	31-160-3	6	5	4	3 (75%)	3 (100%)	1	\$14.38	\$28,442	38
MEDICAL BILLING	31-160-5	5	2	2	2 (100%)	1 (50%)	0	*	*	40
LEADERSHIP & SUPERVISION PROFESSIONAL	31-196-1	*	*	*	*	*	*	*	*	*
PROJECT MANAGEMENT	31-196-2	*	*	*	*	*	*	*	*	*
NONPROFIT PROFESSIONAL	31-196-3	*	*	*	*	*	*	*	*	*
ONE-YEAR TECHNICAL DIPLOMA	TOTAL	264	194	93	81 (87%)	50 (62%)	12	\$16.42	\$35,049	40
SHORT-TERM TECHNICAL DIPLOMA										
NATIVE AMERICAN TRIBAL MANAGEMENT	30-102-2	9	8	1	1 (100%)	0 (0%)	0	*	*	*
BUSINESS MANAGEMENT	30-102-3	*	*	*	*	*	*	*	*	*
OFFICE TECHNOLOGY ASSISTANT	30-106-1	7	6	5	5 (100%)	4 (80%)	0	\$15.50	\$32,238	40
HEALTHCARE RECEPTIONIST	30-106-2	*	*	*	*	*	*	*	*	*
RECEPTIONIST	30-106-3	27	23	6	5 (83%)	3 (60%)	1	\$14.80	\$41,527	59
MEDICAL BILLING SPECIALIST	30-106-5	*	*	*	*	*	*	*	*	*
MICROSOFT OFFICE	30-106-6	20	17	9	7 (78%)	4 (57%)	2	\$16.66	\$34,650	45
HUMAN RESOURCE PROFESSIONAL	30-116-1	20	16	8	7 (88%)	5 (71%)	1	\$25.00	\$51,996	41
HEALTHCARE RECEPTIONIST	30-160-2	31	26	19	14 (74%)	7 (50%)	5	\$14.01	\$31,198	43
MEDICAL BILLING SPECIALIST	30-160-5	18	8	2	2 (100%)	2 (100%)	0	*	* *	40
ACCELERATED - LEADERSHIP ACCELERATED - HUMAN RESOURCE	30-196-1	21 5	10	7	7 (100%) 1 (100%)	4 (57%) 1 (100%)	0	\$28.94	\$78,500 *	52 40
MANAGEMENT								*	*	
ACCELERATED - LEAN ORGANIZATIONS	30-196-3	8	7	2	2 (100%)	2 (100%)	0			40
ACCELERATED - SUPERVISION	30-196-4	29	19	9	9 (100%)	4 (44%)	0	\$24.26	\$64,500	51 *
ORGANIZATIONAL LEADERSHIP	30-196-5							*	*	*
LEADERSHIP ESSENTIALS	30-196-6	20	18	*	0 (0%)	0 (0%)	1	*	*	*
PROJECT MANAGEMENT SHORT-TERM TECHNICAL DIPLOMA	30-196-7 TOTAL	226	167	74	64 (86%)	39 (61%)	10	\$18.00	\$37,437	44
BUSINESS, MANAGEMENT AND ADMINISTRATION	Cluster Total	1,989	1,266	917	846 (92%)	585 (69%)	71	\$18.00	\$38,217	42

^{*} Indicates fewer than 5 reported graduates or fewer than 3 graduates with reported wage information.



EDUCATION AND TRAINING

Planning, management and provision of education, training services and related learning support services

QUICK FACTS

TOP PAYING PROGRAMS BY **MEDIAN ANNUAL SALARY:**

Early Childhood Education

Library and Information Systems \$36,397 Basic Early Childhood Educator \$32,238 \$30,548 Foundations of Teacher Education

\$27,038

PERCENTAGE OF GRADUATES WHOSE EMPLOYMENT WAS **RELATED TO THEIR TRAINING:**





		No. Of Graduates	No. Of Responses				Onemployed Resking Seeking Median		yed Related edian Wage	
PROGRAM TITLE	Program Number	Grac	Resp	In Labor Force	Employed	Employed Related	Unem	Hourly	Annually	Avg Hrs/ Week
ASSOCIATE DEGREE										
EARLY CHILDHOOD EDUCATION	10-307-1	334	226	176	174 (99%)	152 (87%)	2	\$13.00	\$27,038	40
FOUNDATIONS OF TEACHER EDUCATION	10-522-2	37	23	14	13 (93%)	12 (92%)	1	\$14.97	\$30,548	38
LIBRARY AND INFORMATION SERVICES	10-557-1	7	6	6	6 (100%)	5 (83%)	0	\$17.50	\$36,397	40
ASSOCIATE DEGREE	TOTAL	378	255	196	193 (98%)	169 (88%)	3	\$13.00	\$27,038	40
ONE-YEAR TECHNICAL DIPLOMA										
CHILD CARE SERVICES	31-307-1	94	76	33	29 (88%)	24 (83%)	4	\$12.00	\$24,958	39
EARLY CHILDHOOD ASSISTANT TEACHER	31-307-6	25	22	11	11 (100%)	8 (73%)	0	\$11.50	\$22,878	38
INSTRUCTIONAL ASSISTANT	31-522-2	5	4	2	0 (0%)	0 (0%)	2	*	*	*
AUTISM TECHNICIAN	31-522-3	*	*	*	*	*	*	*	*	*
ONE-YEAR TECHNICAL DIPLOMA	TOTAL	128	105	46	40 (87%)	32 (80%)	6	\$12.00	\$23,918	39
SHORT-TERM TECHNICAL DIPLOMA										
EARLY CHILDHOOD DIPLOMA	30-307-5	*	*	*	*	*	*	*	*	*
EARLY CHILDHOOD EDUCATION PRESCHOOL	30-307-7	18	14	4	4 (100%)	2 (50%)	0	*	*	*
BASIC EARLY CHILDHOOD EDUCATOR	30-307-8	10	9	3	3 (100%)	3 (100%)	0	\$15.50	\$32,238	40
SHORT-TERM TECHNICAL DIPLOMA	TOTAL	29	24	8	8 (100%)	6 (75%)	0	\$15.50	\$32,238	40
EDUCATION AND TRAINING	Cluster Total	535	384	250	241 (96%)	207 (86%)	9	\$13.00	\$27,038	39

* Indicates fewer than 5 reported graduates or fewer than 3 graduates with reported wage information.





FINANCE

\$42,117

\$40,245

Planning and services for financial and investment planning, banking, insurance and business financial management

QUICK FACTS

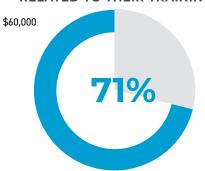
TOP PAYING PROGRAMS BY MEDIAN ANNUAL SALARY:

Banking and Financial Services

Billing and Posting Clerk

Finance

Accounting \$38,759 **PERCENTAGE OF GRADUATES** WHOSE EMPLOYMENT WAS **RELATED TO THEIR TRAINING:**





		No. Of Graduates	No. Of Responses				Unemployed Seeking	Employ Me	ved Related edian Wage	
PROGRAM TITLE	Program Number	Gra	Res	In Labor Force	Employed	Employed Related	Unem	Hourly	Annually	Avg Hrs/ Week
ASSOCIATE DEGREE										
ACCOUNTING	10-101-1	443	288	236	223 (94%)	177 (79%)	13	\$18.50	\$38,759	41
FINANCE	10-114-2	20	15	13	12 (92%)	6 (50%)	1	\$19.23	\$40,245	42
BANKING & FINANCIAL SERVICES	10-114-3	7	5	4	4 (100%)	3 (75%)	0	\$28.85	\$60,000	40
FINANCIAL SERVICES	10-114-6	6	2	2	2 (100%)	1 (50%)	0	*	*	40
INSURANCE	10-162-1	*	*	*	*	*	*	*	*	*
ASSOCIATE DEGREE	TOTAL	477	311	256	242 (95%)	188 (78%)	14	\$18.50	\$39,413	41
ONE-YEAR TECHNICAL DIPLOMA										
ACCOUNTING ASSISTANT	31-101-1	194	163	86	82 (95%)	51 (62%)	4	\$16.75	\$35,981	40
GENERAL ACCOUNTANCY	31-101-3	2	1	1	1 (100%)	0 (0%)	0	*	*	*
FINANCIAL SERVICES REPRESENTATIVE	31-114-2	3	3	0	0 (0%)	0 (0%)	0	*	*	*
RISK MANAGEMENT & INSURANCE	31-162-1	2	1	1	1 (100%)	1 (100%)	0	*	*	40
ONE-YEAR TECHNICAL DIPLOMA	TOTAL	201	168	88	84 (95%)	52 (62%)	4	\$16.50	\$35,877	40
SHORT-TERM TECHNICAL DIPLOMA										
BOOKKEEPER	30-101-3	76	61	17	15 (88%)	7 (47%)	2	\$17.00	\$35,357	40
BILLING AND POSTING CLERK	30-101-4	24	22	14	11 (79%)	4 (36%)	3	\$18.00	\$42,117	43
FINANCIAL SERVICES CUSTOMER REPRESENTATIVE	30-114-1	9	9	3	3 (100%)	2 (67%)	0	*	*	40
SHORT-TERM TECHNICAL DIPLOMA	TOTAL	109	92	34	29 (85%)	13 (45%)	5	\$17.75	\$38,477	41
FINANCE	Cluster Total	787	571	378	355 (94%)	253 (71%)	23	\$18.00	\$38,009	40

^{*} Indicates fewer than 5 reported graduates or fewer than 3 graduates with reported wage information.



HEALTH SCIENCE

Planning, management, and provision of therapeutic services, diagnostic services, health informatics, support services, and biotechnology research and development

		No. Of Graduates	No. Of Responses				Unemployed Seeking		yed Related edian Wage	
PROGRAM TITLE	Program Number	Gra	Res	In Labor Force	Employed	Employed Related	Unem	Hourly	Annually	Avg Hrs/ Week
ASSOCIATE DEGREE										
BIOTECHNOLOGY LABORATORY TECHNICIAN	10-007-2	12	7	6	5 (83%)	4 (80%)	1	\$16.70	\$36,267	41
DIETETIC TECHNICIAN	10-313-1	*	*	*	*	*	*	*	*	*
DENTAL HYGIENIST	10-508-1	159	100	97	96 (99%)	92 (96%)	1	\$31.13	\$61,563	37
DIRECT ENTRY MIDWIFE	10-510-6	*	*	*	*	*	*	*	*	*
SURGICAL TECHNOLOGY	10-512-1	49	23	22	21 (95%)	21 (100%)	1	\$21.84	\$45,424	40
MEDICAL LABORATORY TECHNICIAN	10-513-1	82	57	56	54 (96%)	52 (96%)	2	\$20.00	\$41,689	40
OCCUPATIONAL THERAPY ASSISTANT	10-514-1	112	83	79	67 (85%)	53 (79%)	12	\$21.00	\$39,309	38
RESPIRATORY THERAPIST	10-515-1	113	75	74	73 (99%)	72 (99%)	1	\$25.75	\$48,837	37
CARDIOVASCULAR TECHNOLOGY - INVASIVE	10-521-1	17	9	9	9 (100%)	8 (89%)	0	\$26.95	\$56,052	39
CHIROPRACTIC SPECIALIST	10-523-1	*	*	*	*	*	*	*	*	*
PHYSICAL THERAPIST ASSISTANT	10-524-1	132	95	84	70 (83%)	59 (84%)	14	\$22.00	\$46,172	39
NEURODIAGNOSTIC TECHNOLOGIST	10-525-2	7	6	6	6 (100%)	6 (100%)	0	\$22.65	\$47,108	39
RADIOGRAPHY	10-526-1	153	99	97	97 (100%)	91 (94%)	0	\$24.50	\$49,916	39
DIAGNOSTIC MEDICAL SONOGRAPHY	10-526-2	22	16	15	14 (93%)	14 (100%)	1	\$31.03	\$62,874	40
DIAGNOSTIC MEDICAL SONOGRAPHY & VASCULAR	10-526-5	9	7	6	6 (100%)	6 (100%)	0	\$32.99	\$95,641	56
HEALTH INFORMATION TECHNOLOGY	10-530-1	97	63	51	45 (88%)	31 (69%)	6	\$17.31	\$36,002	40
HEALTH INFORMATICS & INFORMATION MANAGEMENT	10-530-2	*	*	*	*	*	*	*	*	*
HEALTH CARE SERVICES MANAGEMENT	10-530-3	8	6	5	5 (100%)	4 (80%)	0	\$15.00	\$41,597	50
HEALTH INFORMATION MANAGEMENT	10-530-4	5	3	3	3 (100%)	1 (33%)	0	*	*	40
CANCER INFORMATION MANAGEMENT	10-530-5	16	16	16	16 (100%)	12 (75%)	0	\$23.25	\$52,027	41
HEALTH INFORMATION MANAGEMENT & TECHNOLOGY	10-530-6	10	7	7	7 (100%)	5 (71%)	0	\$18.66	\$38,810	40
PHARMACY SERVICES MANAGEMENT	10-536-1	5	3	2	1 (50%)	1 (100%)	1	*	*	*
HEALTH NAVIGATOR	10-539-2	7	5	3	3 (100%)	2 (67%)	0	*	*	40
ANESTHESIA TECHNOLOGY	10-541-1	*	*	*	*	*	*	*	*	*
NURSING - ASSOCIATE DEGREE	10-543-1	1,464	887	786	772 (98%)	754 (98%)	14	\$29.00	\$57,653	39
GERONTOLOGY	10-544-1	17	14	12	10 (83%)	7 (70%)	2	\$16.00	\$41,597	41
WELLNESS & HEALTH PROMOTION	10-546-1	16	9	7	4 (57%)	3 (75%)	3	\$19.50	\$40,557	40
HEALTH AND WELLNESS PROMOTION	10-546-2	5	3	3	3 (100%)	3 (100%)	0	\$15.88	\$32,368	39
HEALTH AND WELLNESS	10-546-3	15	8	4	4 (100%)	1 (25%)	0	*	*	*
ASSOCIATE DEGREE	TOTAL	2,545	1,609	1,457	1,398 (96%)	1,308 (94%)	59	\$27.57	\$54,596	39

		No. Of luates	o. Of nses				oyed king		ved Related edian Wage	
PROGRAM TITLE	Program Number	No. Of Graduates	No. Of Responses	In Labor Force	Employed	Employed Related	Unemployed Seeking	Hourly	Annually	Avg Hrs/ Week
ONE-YEAR TECHNICAL DIPLOMA										
DENTAL ASSISTANT	31-508-1	121	78	60	59 (98%)	56 (95%)	1	\$16.50	\$33,186	38
MEDICAL ASSISTANT	31-509-1	496	354	304	282 (93%)	253 (90%)	22	\$16.00	\$32,757	39
HEALTH CARE TECHNICIAN	31-510-3	*	*	*	*	*	*	*	*	*
SURGICAL TECHNOLOGIST	31-512-1	79	63	61	60 (98%)	58 (97%)	1	\$21.91	\$46,796	39
LABORATORY SCIENCE TECHNICIAN	31-513-1	*	*	*	*	*	*	*	*	*
OPTOMETRIC TECHNICIAN	31-516-2	19	12	11	11 (100%)	11 (100%)	0	\$17.24	\$35,856	44
OPHTHALMIC MEDICAL ASSISTANT	31-516-4	6	3	2	2 (100%)	2 (100%)	0	*	*	45
RENAL DIALYSIS TECHNICIAN	31-517-1	5	2	2	1 (50%)	1 (100%)	1	*	*	40
RENAL DIALYSIS	31-517-2	*	*	*	*	*	*	*	*	*
MEDICAL CODING SPECIALIST	31-530-2	218	159	117	96 (82%)	42 (44%)	21	\$17.89	\$36,397	40
MEDICAL CODER	31-530-3	10	6	5	5 (100%)	5 (100%)	0	\$14.00	\$29,118	38
PHARMACY TECHNICIAN	31-536-1	26	14	9	8 (89%)	6 (75%)	1	\$15.83	\$32,913	40
THERAPEUTIC MASSAGE	31-537-1	27	19	16	16 (100%)	15 (94%)	0	\$14.10	\$26,400	36
PRACTICAL NURSING	31-543-1	633	531	179	176 (98%)	156 (89%)	3	\$19.75	\$40,640	40
HEALTH AND WELLNESS TECHNICIAN	31-546-1	14	11	0	0 (0%)	0 (0%)	0	*	*	*
ONE-YEAR TECHNICAL DIPLOMA	TOTAL	1,659	1,255	769	718 (93%)	606 (84%)	51	\$16.80	\$34,837	40
SHORT-TERM TECHNICAL DIPLOMA										
BIOTECHNOLOGY LABORATORY SUPPORT ASSISTANT	30-007-1	24	22	8	7 (88%)	4 (57%)	1	\$16.25	\$33,797	40
DIETARY MANAGER	30-312-9	*	*	*	*	*	*	*	*	*
DENTAL TECHNICIAN	30-507-1	*	*	*	*	*	*	*	*	*
DENTAL ASSISTANT - SHORT TERM	30-508-2	162	110	82	80 (98%)	68 (85%)	2	\$15.36	\$30,740	38
PATIENT SERVICE SPECIALIST	30-509-2	*	*	*	*	*	*	*	*	*
HEALTH UNIT COORDINATOR	30-510-2	18	13	9	9 (100%)	4 (44%)	0	*	*	*
MEDICATION ASSISTANT	30-510-5	*	*	*	*	*	*	*	*	*
PHLEBOTOMY TECHNICIAN	30-513-1	88	54	31	30 (97%)	28 (93%)	1	\$14.75	\$30,678	39
PHLEBOTOMIST/SPECIMEN PROCESSOR	30-513-2	34	29	15	15 (100%)	9 (60%)	0	\$22.88	\$47,587	40
CENTRAL SERVICE TECHNICIAN	30-534-1	38	26	17	14 (82%)	8 (57%)	3	\$16.31	\$32,247	39
THERAPEUTIC MASSAGE	30-537-1	17	10	8	8 (100%)	7 (88%)	0	*	*	*
NURSING ASSISTANT	30-543-1	6,348	4,008	1,484	1,367 (92%)	977 (71%)	117	\$14.36	\$29,638	40
COMMUNITY-BASED RESIDENTIAL FACILITY CAREGIVER	30-544-2	35	33	11	10 (91%)	5 (50%)	1	*	*	*
SHORT-TERM TECHNICAL DIPLOMA	TOTAL	6,776	4,311	1,670	1,544 (92%)	1,113 (72%)	126	\$14.70	\$30,156	40
HEALTH SCIENCES	Cluster Total	10,980	7,175	3,896	3,660 (94%)	3,027 (83%)	236	\$20.00	\$42,182	39

* Indicates fewer than 5 reported graduates or fewer than 3 graduates with reported wage information.





HOSPITALITY AND TOURISM

Management, marketing and operation of restaurants and other food services, lodging, attractions, recreation events and travel-related services

QUICK FACTS

TOP PAYING PROGRAMS BY **MEDIAN ANNUAL SALARY:**

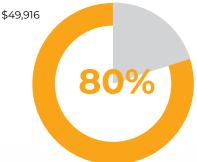
Fitness and Wellness Specialist

Hospitality Management

Food Service Assistant

Culinary Arts

PERCENTAGE OF GRADUATES WHOSE EMPLOYMENT WAS **RELATED TO THEIR TRAINING:**





\$36,397

\$35,049

\$35,004

		o. Of Iates	o. Of nses				oyed king	Employ Me	ved Related edian Wage	
PROGRAM TITLE	Program Number	No. Of Graduates	No. Of Responses	In Labor Force	Employed	Employed Related	Unemployed Seeking	Hourly	Annually	Avg Hrs/ Week
ASSOCIATE DEGREE										
HOTEL/HOSPITALITY MANAGEMENT	10-109-1	*	*	*	*	*	*	*	*	*
HOSPITALITY MANAGEMENT	10-109-2	30	18	13	12 (92%)	12 (100%)	1	\$15.25	\$32,757	42
FITNESS AND RECREATION MANAGEMENT	10-109-4	9	8	8	8 (100%)	5 (62%)	0	\$15.39	\$32,000	40
EVENT MANAGEMENT	10-109-6	17	11	10	10 (100%)	8 (80%)	0	\$16.25	\$33,797	40
BAKING & PASTRY ARTS	10-314-1	13	7	7	7 (100%)	5 (71%)	0	\$12.38	\$25,101	38
BAKING & PASTRY MANAGEMENT	10-314-2	6	6	6	6 (100%)	5 (83%)	0	\$14.75	\$29,469	38
CULINARY ARTS	10-316-1	112	73	59	58 (98%)	49 (84%)	1	\$14.67	\$35,004	42
CULINARY MANAGEMENT	10-317-1	25	9	5	5 (100%)	5 (100%)	0	\$13.00	\$26,518	47
GOLF COURSE MANAGEMENT	10-325-1	6	5	5	5 (100%)	4 (80%)	0	\$12.00	\$28,078	45
ASSOCIATE DEGREE	TOTAL	222	139	115	112 (97%)	94 (84%)	3	\$15.00	\$32,238	42
ONE-YEAR TECHNICAL DIPLOMA										
SPECIAL EVENT MANAGEMENT	31-109-2	*	*	*	*	*	*	*	*	*
HOSPITALITY MANAGEMENT	31-109-3	7	7	5	5 (100%)	4 (80%)	0	\$17.31	\$36,397	53
HOSPITALITY SPECIALIST	31-109-4	12	11	3	3 (100%)	2 (67%)	0	*	*	37
FOUNDATIONS OF LODGING AND HOSPITALITY MANAGEMENT	31-109-5	*	*	*	*	*	*	*	*	*
FOOD SERVICE PRODUCTION	31-303-2	30	24	1	1 (100%)	1 (100%)	0	*	*	40
KITCHEN STEWARD	31-303-7	*	*	*	*	*	*	*	*	*
BAKING & DECORATIVE ARTS	31-314-1	9	4	3	3 (100%)	1 (33%)	0	*	*	40
BAKING PRODUCTION	31-314-2	5	4	3	2 (67%)	1 (50%)	1	*	*	0
BAKING AND PASTRY PRODUCTION	31-314-3	11	8	5	5 (100%)	3 (60%)	0	\$12.50	\$27,818	42
CULINARY ASSISTANT	31-316-1	15	13	2	2 (100%)	2 (100%)	0	*	*	45
CULINARY PRODUCTION SPECIALIST	31-316-2	32	23	10	9 (90%)	7 (78%)	1	\$13.00	\$30,678	44
CULINARY ASSISTANT	31-317-1	7	5	1	1 (100%)	1 (100%)	0	*	*	*
ONE-YEAR TECHNICAL DIPLOMA	TOTAL	131	102	36	34 (94%)	25 (74%)	2	\$12.50	\$29,898	44
SHORT-TERM TECHNICAL DIPLOMA										
HOSPITALITY ASSISTANT	30-109-1	11	8	3	2 (67%)	1 (50%)	1	*	*	*
HOSPITALITY FOUNDATIONS	30-109-2	16	10	8	3 (38%)	3 (100%)	5	*	*	*
FITNESS AND WELLNESS SPECIALIST	30-109-4	8	7	6	6 (100%)	4 (67%)	0	\$24.00	\$49,916	40
RESTAURANT MANAGEMENT	30-109-6	*	*	*	*	*	*	*	*	*
FOOD SERVICE ASSISTANT	30-316-1	16	13	11	11 (100%)	8 (73%)	0	\$15.12	\$35,049	43
CULINARY AND BAKING BASICS TECHNICAL DIPLOMA	30-316-2	15	13	3	3 (100%)	1 (33%)	0	*	*	*
FOOD PRODUCTION ASSISTANT	30-317-1	*	*	*	*	*	*	*	*	*
SHORT-TERM TECHNICAL DIPLOMA	TOTAL	68	53	32	26 (81%)	18 (69%)	6	\$16.03	\$36,267	42
HOSPITALITY AND TOURISM	Cluster Total	421	294	183	172 (94%)	137 (80%)	11	\$15.00	\$32,757	42

* Indicates fewer than 5 reported graduates or fewer than 3 graduates with reported wage information.





Provision of counseling and mental health services, family and community services, personal care and consumer services

QUICK FACTS

TOP PAYING PROGRAMS BY **MEDIAN ANNUAL SALARY:**

Substance Use Disorder Counseling

Funeral Service \$44,457

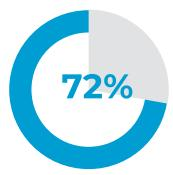
\$42,221

Substance Abuse Counselor Education \$39,746

anguage Interpreter For Health Serv. \$37,125

WHOSE EMPLOYMENT WAS **RELATED TO THEIR TRAINING:**

PERCENTAGE OF GRADUATES





		o, Of ates	o. Of Ises				yed cing	Employ Me	ved Related edian Wage	
PROGRAM TITLE	Program Number	No. Of Graduates	No. Of Responses	In Labor Force	Employed	Employed Related	Unemployed Seeking	Hourly	Annually	Avg Hrs/ Week
ASSOCIATE DEGREE										
HUMAN SERVICES ASSOCIATE	10-520-3	258	150	99	89 (90%)	61 (69%)	10	\$15.80	\$34,000	40
FUNERAL SERVICE	10-528-1	14	8	8	8 (100%)	8 (100%)	0	\$19.00	\$44,457	45
INTERPRETER TECHNICIAN	10-533-2	*	*	*	*	*	*	*	*	*
SUBSTANCE USE DISORDER COUNSELING	10-550-1	32	23	19	17 (89%)	12 (71%)	2	\$20.30	\$42,221	39
ASSOCIATE DEGREE	TOTAL	306	182	126	114 (90%)	81 (71%)	12	\$17.15	\$36,719	40
ONE-YEAR TECHNICAL DIPLOMA										
COSMETOLOGY	31-502-1	195	98	72	67 (93%)	54 (81%)	5	\$10.00	\$20,798	40
AESTHETICIAN	31-502-2	10	4	4	4 (100%)	3 (75%)	0	\$19.23	\$35,000	35
BARBER	31-502-5	19	11	10	9 (90%)	7 (78%)	1	\$8.08	\$16,800	41
HUMAN SERVICES ASSISTANT	31-520-1	32	26	7	6 (86%)	3 (50%)	1	\$16.83	\$35,000	40
MEDICAL INTERPRETER	31-538-1	9	3	3	3 (100%)	2 (67%)	0	*	*	40
SUBSTANCE ABUSE COUNSELOR EDUCATION	31-550-1	23	17	9	9 (100%)	6 (67%)	0	\$16.00	\$39,746	46
ONE-YEAR TECHNICAL DIPLOMA	TOTAL	288	159	105	98 (93%)	75 (77%)	7	\$11.25	\$23,398	41
SHORT-TERM TECHNICAL DIPLOMA										
AESTHETICIAN	30-502-3	25	14	13	13 (100%)	6 (46%)	0	\$17.00	\$35,357	38
NAIL TECHNICIAN	30-502-4	8	4	3	3 (100%)	2 (67%)	0	*	*	40
BARBER TECHNOLOGIST	30-502-5	13	3	3	3 (100%)	3 (100%)	0	\$7.25	\$13,194	35
ADDICTION STUDIES	30-520-1	*	*	*	*	*	*	*	*	*
LANGUAGE INTERPRETER FOR HEALTH SERVICES	30-538-1	6	5	5	5 (100%)	3 (60%)	0	\$17.85	\$37,125	40
SHORT-TERM TECHNICAL DIPLOMA	TOTAL	55	29	27	26 (96%)	16 (62%)	1	\$17.43	\$36,241	38
HUMAN SERVICES	Cluster Total	649	370	258	238 (92%)	172 (72%)	20	\$15.89	\$33,277	40

* Indicates fewer than 5 reported graduates or fewer than 3 graduates with reported wage information.





INFORMATION TECHNOLOGY (IT)

Design, development, support and management of hardware, software, multimedia and systems integration services

		ss of	, S				p 6		ed Related	
PROGRAM TITLE	Program Number	No. Of Graduates	No. Of Responses	In Labor Force	Employed	Employed Related	Unemployed Seeking	Hourly	Annually	Avg Hrs/ Week
ASSOCIATE DEGREE										
E-BUSINESS TECHNOLOGY ANALYST	10-135-3	*	*	*	*	*	*	*	*	*
IT-NETWORK COMMUNICATIONS SPECIALIST	10-150-1	*	*	*	*	*	*	*	*	*
IT - NETWORK SPECIALIST	10-150-2	299	187	160	151 (94%)	133 (88%)	9	\$19.10	\$40,744	41
IT-NETWORK SECURITY SPECIALIST	10-150-3	*	*	*	*	*	*	*	*	*
IT-INFORMATION SYSTEMS SECURITY SPECIALIST	10-150-4	*	*	*	*	*	*	*	*	*
IT-NETWORK SYSTEMS ADMINISTRATION	10-150-5	30	11	9	9 (100%)	8 (89%)	0	\$25.32	\$55,998	40
IT - CYBERSECURITY SPECIALIST	10-151-2	34	25	20	18 (90%)	14 (78%)	2	\$22.12	\$49,006	42
IT - INFORMATION SYSTEMS SECURITY SPECIALIST	10-151-3	18	14	10	9 (90%)	9 (100%)	1	\$19.18	\$42,526	42
IT - SOFTWARE DEVELOPER	10-152-1	117	63	49	47 (96%)	42 (89%)	2	\$24.25	\$54,000	41
IT-WEB DEVELOPMENT & DESIGN SPECIALIST	10-152-2	22	15	12	10 (83%)	9 (90%)	2	\$23.00	\$47,836	40
IT - WEB DEVELOPER	10-152-3	*	*	*	*	*	*	*	*	*
IT - WEB SOFTWARE DEVELOPER	10-152-4	67	49	46	44 (96%)	41 (93%)	2	\$28.85	\$60,000	40
IT - WEB DESIGNER	10-152-6	*	*	*	*	*	*	*	*	*
IT-WEB & SOFTWARE DEVELOPER	10-152-7	60	36	30	27 (90%)	23 (85%)	3	\$22.93	\$50,000	41
IT - MOBILE APPLICATIONS DEVELOPER	10-152-8	22	11	10	10 (100%)	9 (90%)	0	\$22.27	\$47,000	41
COMPUTER SIMULATION & GAMING	10-153-1	10	6	5	3 (60%)	0 (0%)	2	*	*	*
IT - COMPUTER SUPPORT SPECIALIST	10-154-3	124	78	67	59 (88%)	46 (78%)	8	\$19.86	\$41,597	40
IT-TECHNICAL SUPPORT SPECIALIST	10-154-4	5	4	3	3 (100%)	2 (67%)	0	*	*	45
IT - SYSTEMS ADMINISTRATION SPECIALIST	10-154-7	43	33	32	27 (84%)	23 (85%)	5	\$21.64	\$45,000	42
IT - DATABASE SPECIALIST	10-156-2	*	*	*	*	*	*	*	*	*
IT - CLOUD SUPPORT ASSOCIATE	10-157-1	5	5	5	3 (60%)	3 (100%)	2	\$27.50	\$57,198	40
ASSOCIATE DEGREE	TOTAL	872	549	468	430 (92%)	370 (86%)	38	\$21.64	\$45,756	41

Continued on next page...



		No. Of Graduates	No. Of Responses				Unemployed Seeking	Employ Me	red Related edian Wage	
PROGRAM TITLE	Program Number	Gra	Resp	In Labor Force	Employed	Employed Related	Unem	Hourly	Annually	Avg Hrs/ Week
TWO-YEAR TECHNICAL DIPLOMA										
BROADBAND TECHNOLOGIES	32-451-1	*	*	*	*	*	*	*	*	*
TWO-YEAR TECHNICAL DIPLOMA	TOTAL	*	*	*	*	*	*	*	*	*
ONE-YEAR TECHNICAL DIPLOMA										
IT NETWORKING & INFRASTRUCTURE ADMINISTRATION	31-150-2	5	2	1	1 (100%)	0 (0%)	0	*	*	*
NETWORK ENTERPRISE ADMINISTRATOR	31-150-4	*	*	*	*	*	*	*	*	*
IT - NETWORK SYSTEMS TECHNICIAN	31-150-5	10	9	1	1 (100%)	1 (100%)	0	*	*	*
IT - FUNDAMENTALS OF NETWORKING	31-150-6	*	*	*	*	*	*	*	*	*
IT - FUNDAMENTALS OF NETWORK SECURITY	31-150-7	*	*	*	*	*	*	*	*	*
IT - FUNDAMENTALS OF NETWORK SECURITY	31-151-2	19	19	4	4 (100%)	3 (75%)	0	\$17.00	\$37,229	42
IT - MOBILE PROGRAMMER	31-152-1	11	10	6	6 (100%)	2 (33%)	0	*	*	40
WEB DESIGN	31-152-2	21	17	6	6 (100%)	3 (50%)	0	\$25.48	\$53,000	40
INFORMATION TECHNOLOGY JUNIOR WEB DEVELOPER	31-152-4	*	*	*	*	*	*	*	*	*
IT - WEB PROGRAMMER	31-152-6	44	42	15	12 (80%)	7 (58%)	3	\$29.08	\$68,750	43
IT WEB DESIGNER/DEVELOPER	31-152-7	*	*	*	*	*	*	*	*	*
UNITY DEVELOPER	31-153-1	*	*	*	*	*	*	*	*	*
IT - DESKTOP SUPPORT TECHNICIAN	31-154-1	28	21	13	12 (92%)	8 (67%)	1	\$18.85	\$45,000	44
IT-COMPUTER SUPPORT TECHNICIAN	31-154-6	42	35	14	14 (100%)	7 (50%)	0	\$17.00	\$37,437	45
IT - HELP DESK SUPPORT SPECIALIST	31-154-7	8	5	3	1 (33%)	0 (0%)	2	*	*	*
FRONT END WEB DEVELOPER	31-206-1	5	1	0	0 (0%)	0 (0%)	0	*	*	*
BROADBAND INTERNET TECHNICIAN	31-451-1	*	*	*	*	*	*	*	*	*
ONE-YEAR TECHNICAL DIPLOMA	TOTAL	206	170	68	61 (90%)	33 (54%)	7	\$19.04	\$45,000	43
SHORT-TERM TECHNICAL DIPLOMA										
MOBILE ANDROID	30-107-2	*	*	*	*	*	*	*	*	*
SOCIAL MEDIA STRATEGIST	30-135-1	*	*	*	*	*	*	*	*	*
IT - NETWORK TECHNICIAN	30-150-4	26	23	1	1 (100%)	1 (100%)	0	*	*	40
MICROSOFT SYSTEM ADMINISTRATOR	30-150-5	10	10	4	4 (100%)	3 (75%)	0	\$19.23	\$40,000	43
CISCO SYSTEM ADMINISTRATOR	30-150-6	*	*	*	*	*	*	*	*	*
LINUX SYSTEM ADMINISTRATOR	30-150-7	*	*	*	*	*	*	*	*	*
IT - DATABASE SPECIALIST	30-152-2	*	*	*	*	*	*	*	*	*
IT - WEB DEVELOPMENT SPECIALIST	30-152-4	12	10	2	1 (50%)	0 (0%)	1	*	*	*
IT - SOFTWARE DEVELOPMENT SPECIALIST	30-152-5	75	65	5	4 (80%)	1 (25%)	1	*	*	*
IT - JUNIOR DEVELOPER	30-152-7	6	5	2	1 (50%)	1 (100%)	1	*	*	*
IT - HELP DESK	30-154-1	*	*	*	*	*	*	*	*	*
IT - USER SUPPORT TECHNICIAN	30-154-6	34	21	6	6 (100%)	1 (17%)	0	*	*	40
IT - MICROSOFT .NET PROGRAMMER IT - VIRTUALIZATION SYSTEM ADMINISTRATOR	30-155-2 30-157-2	*	*	*	*	*	*	*	*	*
SHORT-TERM TECHNICAL DIPLOMA	TOTAL	182	148	26	21 (81%)	10 (48%)	5	\$21.60	\$44,925	41
Information Technology	Cluster Total	1,263	870	565	515 (91%)	415 (81%)	50	\$21.50	\$45,756	41

^{*} Indicates fewer than 5 reported graduates or fewer than 3 graduates with reported wage information.



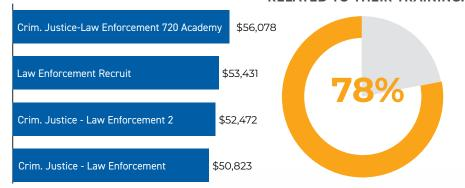
LAW, PUBLIC SAFETY, CORRECTIONS AND SECURITY

Planning, management, and provision of legal, public safety, protective services and homeland security, including professional and technical support services

QUICK FACTS

TOP PAYING PROGRAMS BY MEDIAN ANNUAL SALARY:

PERCENTAGE OF GRADUATES WHOSE EMPLOYMENT WAS RELATED TO THEIR TRAINING:





		No. Of Graduates	No. Of Responses				Unemployed Seeking	Employ Me	yed Related edian Wage	
PROGRAM TITLE	Program Number	Gra	Res	In Labor Force	Employed	Employed Related	Unem	Hourly	Annually	Avg Hrs/ Week
ASSOCIATE DEGREE										
PARALEGAL	10-110-1	61	44	40	36 (90%)	27 (75%)	4	\$18.25	\$37,957	40
COURT REPORTING	10-170-2	5	4	3	3 (100%)	3 (100%)	0	\$20.72	\$43,088	40
FIRE PROTECTION TECHNICIAN	10-503-2	69	42	32	29 (91%)	26 (90%)	3	\$15.89	\$44,275	52
EMERGENCY SERVICES MANAGEMENT	10-503-5	*	*	*	*	*	*	*	*	*
CRIMINAL JUSTICE - LAW ENFORCEMENT	10-504-1	101	50	41	33 (80%)	21 (64%)	8	\$24.68	\$50,823	42
CRIMINAL JUSTICE - CORRECTIONS	10-504-2	9	5	3	3 (100%)	2 (67%)	0	*	*	37
SECURITY AND ASSET PROTECTION	10-504-3	*	*	*	*	*	*	*	*	*
FORENSIC SCIENCE	10-504-4	31	21	16	12 (75%)	4 (33%)	4	\$22.00	\$48,481	45
CRIMINAL JUSTICE STUDIES	10-504-5	374	229	152	132 (87%)	87 (66%)	20	\$20.44	\$46,978	43
CRIMINAL JUSTICE - LAW ENFORCEMENT 2	10-504-6	47	31	31	28 (90%)	24 (86%)	3	\$24.60	\$52,472	43
CRIMINAL JUSTICE CORRECTIONS & COMMUNITY ADVOCACY	10-504-7	6	6	4	3 (75%)	3 (100%)	1	\$20.13	\$41,867	40
CRIMINAL JUSTICE - CORRECTIONAL OFFICER	10-504-8	*	*	*	*	*	*	*	*	*
PARAMEDIC TECHNICIAN	10-531-1	48	32	28	27 (96%)	25 (93%)	1	\$19.23	\$44,904	49
FIRE MEDIC	10-531-2	19	13	12	12 (100%)	12 (100%)	0	\$16.49	\$44,136	51
ASSOCIATE DEGREE	TOTAL	775	479	364	320 (88%)	236 (74%)	44	\$20.00	\$45,477	44
ONE-YEAR TECHNICAL DIPLOMA										
PARALEGAL POST-BACCALAUREATE	31-110-1	33	25	21	20 (95%)	18 (90%)	1	\$19.23	\$40,000	40
FIREFIGHTER TECHNICIAN	31-503-1	*	*	*	*	*	*	*	*	*
LAW ENFORCEMENT RECRUIT	31-504-4	11	9	8	7 (88%)	7 (100%)	1	\$23.00	\$53,431	44
SECURITY AND CORRECTIONS	31-504-6	6	1	1	1 (100%)	1 (100%)	0	*	*	56
CRIMINAL JUSTICE 720 EMBEDDED ACADEMY	31-504-7	*	*	*	*	*	*	*	*	*
EMERGENCY MEDICAL TECHNICIAN - PARAMEDIC	31-531-1	86	65	52	49 (94%)	48 (98%)	3	\$18.31	\$49,500	50
PARAMEDIC	31-531-3	26	13	10	10 (100%)	10 (100%)	0	\$18.54	\$48,581	52
ONE-YEAR TECHNICAL DIPLOMA	TOTAL	168	119	93	88 (95%)	85 (97%)	5	\$19.12	\$47,753	47
SHORT-TERM TECHNICAL DIPLOMA										
PARALEGAL STUDIES	30-110-2	29	22	17	16 (94%)	9 (56%)	1	\$18.12	\$37,678	39
FIRE SERVICE CERTIFICATION	30-503-2	28	18	7	7 (100%)	7 (100%)	0	\$1.28	\$3,600	60
CRIMINAL JUSTICE-LAW ENFORCEMENT 720 ACADEMY	30-504-2	437	251	230	225 (98%)	211 (94%)	5	\$25.83	\$56,078	42
CORRECTIONS SPECIALIST	30-504-3	7	7	1	1 (100%)	0 (0%)	0	*	*	*
EMERGENCY MEDICAL TECHNICIAN	30-531-3	1,245	765	421	395 (94%)	260 (66%)	26	\$14.00	\$34,941	46
ADVANCED EMT	30-531-6	148	107	81	79 (98%)	70 (89%)	2	\$13.00	\$37,462	51
FIRE SCIENCE	30-531-8	*	*	*	*	*	*	*	*	*
EMS LEADERSHIP AND MANAGEMENT	30-531-9	*	*	*	*	*	*	*	*	*
SHORT-TERM TECHNICAL DIPLOMA	TOTAL	1,901	1,175	760	726 (96%)	559 (77%)	34	\$20.87	\$46,796	45
LAW, PUBLIC SAFETY AND SECURITY	Cluster Total	2,844	1,773	1,217	1,134 (93%)	880 (78%)	83	\$20.00	\$46,544	45

* Indicates fewer than 5 reported graduates or fewer than 3 graduates with reported wage information.





MANUFACTURING

Conducting or managing the processing of materials into intermediate or final products and related professional and technical support activities, such as production planning and control, maintenance and manufacturing/ process engineering

		No. Of Graduates	No. Of Responses				Unemployed Seeking	Employ Me	yed Related edian Wage	
PROGRAM TITLE	Program Number	ō	Re	In Labor Force	Employed	Employed Related	Une	Hourly	Annually	Avg Hrs/ Week
ASSOCIATE DEGREE										
WELDING FABRICATION AND ROBOTICS	10-442-1	8	4	3	3 (100%)	3 (100%)	0	*	*	*
SAFETY ENGINEERING TECHNOLOGY	10-449-3	10	6	6	5 (83%)	4 (80%)	1	\$27.03	\$74,317	49
WELDING & METAL FABRICATION ADV MANUFACTURING TECH	10-457-2	22	11	11	11 (100%)	10 (91%)	0	\$22.85	\$50,475	45
INDUSTRIAL MECHANICAL TECHNICIAN	10-462-1	20	8	6	6 (100%)	6 (100%)	0	\$22.76	\$47,662	42
WOOD SCIENCE	10-465-1	*	*	*	*	*	*	*	*	*
ELECTROMECHANICAL TECHNOLOGY	10-620-1	104	63	45	43 (96%)	38 (88%)	2	\$22.00	\$51,450	45
MECHATRONICS	10-620-2	*	*	*	*	*	*	*	*	*
INDUSTRIAL WELDING TECHNOLOGY	10-621-1	49	32	27	24 (89%)	21 (88%)	3	\$19.00	\$44,457	43
AUTOMATED MANUFACTURING SYSTEMS TECHNOLOGY	10-628-3	29	24	22	19 (86%)	18 (95%)	3	\$25.27	\$56,000	43
AUTOMATION FOR INDUSTRIAL SYSTEMS	10-631-2	7	5	4	4 (100%)	4 (100%)	0	\$33.60	\$74,999	45
AUTOMATION SYSTEMS TECHNOLOGY	10-664-1	57	31	24	24 (100%)	23 (96%)	0	\$24.00	\$50,852	43
ASSOCIATE DEGREE	TOTAL	310	187	151	142 (94%)	130 (92%)	9	\$22.60	\$50,852	44
TWO-YEAR TECHNICAL DIPLOMA										
MACHINE TOOL TECHNICIAN	32-420-1	24	14	14	14 (100%)	14 (100%)	0	\$20.00	\$42,117	42
MACHINE TOOLING TECHNICS	32-420-5	42	18	17	16 (94%)	14 (88%)	1	\$20.48	\$44,210	41
TOOL AND DIE MAKING	32-439-1	15	8	8	8 (100%)	8 (100%)	0	\$16.65	\$37,771	44
CNC TECHNICIAN	32-444-1	37	23	19	18 (95%)	17 (94%)	1	\$19.00	\$43,287	43
CNC/TOOL & DIE TECHNOLOGIES	32-444-2	16	4	3	3 (100%)	3 (100%)	0	\$16.67	\$39,000	42
AUTOMATED PACKAGING SYSTEMS TECHNICIAN	32-454-1	10	10	10	10 (100%)	9 (90%)	0	\$27.71	\$67,626	48
WELDING FABRICATION	32-457-1	8	5	5	5 (100%)	2 (40%)	0	*	*	50
INDUSTRIAL MAINTENANCE TECHNICIAN	32-462-1	46	22	16	15 (94%)	14 (93%)	1	\$22.00	\$49,396	42
MANUFACTURING SYSTEMS MAINTENANCE TECHNICIAN	32-462-3	*	*	*	*	*	*	*	*	*
WELDING/METAL FAB TECHNICIAN	32-621-1	*	*	*	*	*	*	*	*	*
MANUFACTURING INFORMATION TECHNOLOGY SPECIALIST	32-631-1	*	*	*	*	*	*	*	*	*
TWO-YEAR TECHNICAL DIPLOMA	TOTAL	205	110	95	92 (97%)	83 (90%)	3	\$20.15	\$45,708	43
			i						A Part of the Part	

		No. Of Graduates	No. Of Responses				Unemployed Seeking	Employ M	yed Related edian Wage	
PROGRAM TITLE	Program Number	Gra	Res	In Labor Force	Employed	Employed Related	Unem	Hourly	Annually	Avg Hrs/ Week
ONE-YEAR TECHNICAL DIPLOMA										
CABINETMAKING & MILLWORK	31-409-2	8	7	6	6 (100%)	5 (83%)	0	\$19.63	\$44,888	46
WOOD MANUFACTURING TECHNOLOGY	31-409-3	17	13	12	12 (100%)	10 (83%)	0	\$17.00	\$40,245	42
INDUSTRIAL ELECTRONICS AND MAINTENANCE	31-414-7	*	*	*	*	*	*	*	*	*
MACHINE TOOL OPERATION	31-420-1	86	64	36	34 (94%)	22 (65%)	2	\$17.38	\$40,264	42
MACHINE TOOL OPERATOR (DOC)	31-420-4	10	10	0	0 (0%)	0 (0%)	0	*	*	*
ENTRY LEVEL MACHINING	31-420-6	7	7	5	3 (60%)	3 (100%)	2	\$22.01	\$45,767	40
MACHINE TOOL OPERATOR	31-420-8	16	9	3	3 (100%)	3 (100%)	0	\$21.38	\$44,457	40
COMPUTER DRAFTING - MECHANICAL	31-421-1	18	18	0	0 (0%)	0 (0%)	0	*	*	*
MECHANICAL & COMPUTER DRAFTING	31-421-2	*	*	*	*	*	*	*	*	*
TOOL AND DIE TECHNICIAN	31-439-1	*	*	*	*	*	*	*	*	*
WELDING	31-442-1	411	240	198	179 (90%)	148 (83%)	19	\$18.00	\$40,947	44
CNC MACHINE OPERATOR/PROGRAMMER	31-444-1	11	9	7	7 (100%)	6 (86%)	0	\$16.89	\$37,763	41
CNC PRODUCTION TECHNICIAN	31-444-2	*	*	*	*	*	*	*	*	*
CNC PROGRAMMER	31-444-3	13	4	2	2 (100%)	1 (50%)	0	*	*	40
APPLIANCE TECHNICIAN	31-445-1	6	4	3	0 (0%)	0 (0%)	3	*	*	*
METAL FABRICATION/WELDING	31-457-1	66	44	29	28 (97%)	22 (79%)	1	\$18.73	\$39,517	43
METAL FABRICATION	31-457-2	29	21	18	17 (94%)	15 (88%)	1	\$18.25	\$37,957	41
INDUSTRIAL MAINTENANCE MECHANIC	31-462-2	65	48	26	22 (85%)	22 (100%)	4	\$22.00	\$47,836	44
INDUSTRIAL MECHANIC - HVAC	31-462-3	11	6	5	4 (80%)	0 (0%)	1	ΨΖΖ.00	*	*
INDUSTRIAL & ELECTRICAL TECHNICIAN	31-462-8	9	4	1	1 (100%)	1 (100%)	0	*	*	40
WOOD TECHNOLOGY	31-465-1	7	7	0	0 (0%)	0 (0%)	0	*	*	*
		*	*	*	U (U%) *	0 (0%)	*	*	*	*
INDUSTRIAL FLECTRONICS TECHNICIAN	31-620-1	*	*	*	*	*	*	*	*	*
INDUSTRIAL ELECTRONICS TECHNICIAN ELECTROMECHANICAL MAINTENANCE TECHNICIAN	31-620-2 31-620-3	10	6	1	1 (100%)	1 (100%)	0	*	*	*
ONE-YEAR TECHNICAL DIPLOMA	TOTAL	813	531	357	324 (91%)	263 (81%)	33	\$18.50	\$41,564	43
SHORT-TERM TECHNICAL DIPLOMA										
INDUSTRIAL ELECTRONICS AND MAINTENANCE	30-414-6	*	*	*	*	*	*	*	*	*
BASIC MACHINING	30-420-1	13	10	3	3 (100%)	2 (67%)	0	*	*	36
MULTI AXIS CNC MILLING	30-420-3	*	*	*	*	*	*	*	*	*
CNC SETUP TECHNICIAN	30-420-4	8	8	2	2 (100%)	1 (50%)	0	*	*	*
PRODUCTION WELDING	30-442-1	52	43	13	13 (100%)	9 (69%)	0	\$17.00	\$35,357	45
WELDING/MAINTENANCE & FABRICATION	30-442-2	26	13	6	4 (67%)	0 (0%)	2	*	*	*
GAS METAL ARC WELDING (GMAW)	30-442-5	61	39	21	13 (62%)	6 (46%)	8	\$18.00	\$39,309	40
FLUX CORED ARC WELDING (FCAW)	30-442-6	*	*	*	*	*	*	*	*	*
GAS TUNGSTEN ARC WELDING (GTAW)	30-442-7	10	7	5	5 (100%)	4 (80%)	0	\$18.00	\$38,477	43
BASIC WELDING	30-442-9	5	3	1	1 (100%)	1 (100%)	0	*	*	45
MECHATRONICS BASICS	30-454-1	*	*	*	*	*	*	*	*	*
WELDING TECHNICIAN	30-457-1	39	23	8	8 (100%)	7 (88%)	0	\$21.00	\$61,875	49
ELECTRICAL MAINTENANCE	30-462-1	11	9	4	3 (75%)	2 (67%)	1	*	*	42
MECHANICAL MAINTENANCE	30-462-2	26	20	1	1 (100%)	1 (100%)	0	*	*	45
BASIC INDUSTRIAL POWER	30-462-6	37	20	0	0 (0%)	0 (0%)	0	*	*	*
INDUSTRIAL MACHINE CONTROLS	30-620-1	10	9	1	1 (100%)	1 (100%)	0	*	*	45
WELDING ROBOTIC OPERATION	30-628-1	*	*	*	*	*	*	*	*	*
SHORT-TERM TECHNICAL DIPLOMA	TOTAL	305	207	66	55 (83%)	34 (62%)	11	\$18.25	\$40,557	44
MANUFACTURING	Cluster Total	1,633	1,035	669	613 (92%)	510 (83%)	56	\$19.75	\$44,562	43

* Indicates fewer than 5 reported graduates or fewer than 3 graduates with reported wage information.



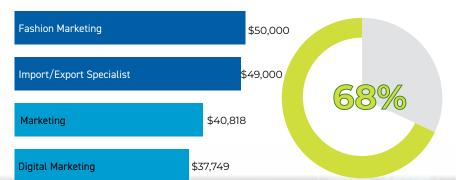
MARKETING, SALES **AND SERVICE**

Anticipation, planning, management and satisfaction of consumers' demand for products, services, and ideas by performing marketing, sales and service activities

QUICK FACTS

TOP PAYING PROGRAMS BY MEDIAN ANNUAL SALARY:

PERCENTAGE OF GRADUATES WHOSE EMPLOYMENT WAS **RELATED TO THEIR TRAINING:**





		o. Of ates	o. Of nses				oyed king	Employ Mo	yed Related edian Wage	
PROGRAM TITLE	Program Number	No. Of Graduates	No. Of Responses	In Labor Force	Employed	Employed Related	Unemployed Seeking	Hourly	Annually	Avg Hrs/ Week
ASSOCIATE DEGREE										
SALES MANAGEMENT	10-104-2	6	4	2	2 (100%)	2 (100%)	0	*	*	40
MARKETING	10-104-3	165	95	83	70 (84%)	48 (69%)	13	\$19.24	\$40,818	41
FASHION MARKETING	10-104-4	11	5	5	5 (100%)	5 (100%)	0	\$19.23	\$50,000	50
DIGITAL MARKETING	10-104-8	29	16	12	9 (75%)	6 (67%)	3	\$16.65	\$37,125	42
DESIGN & GRAPHIC TECHNOLOGY	10-111-7	33	22	16	15 (94%)	12 (80%)	1	\$17.50	\$36,397	40
GLOBAL BUSINESS	10-138-1	5	4	3	2 (67%)	1 (50%)	1	*	*	40
REAL ESTATE	10-194-1	17	7	5	5 (100%)	2 (40%)	0	*	*	*
ASSOCIATE DEGREE	TOTAL	266	153	126	108 (86%)	76 (70%)	18	\$18.10	\$40,000	41
ONE-YEAR TECHNICAL DIPLOMA										
ADVERTISING SPECIALIST	31-104-1	*	*	*	*	*	*	*	*	*
DIGITAL MARKETING	31-104-5	33	27	11	10 (91%)	5 (50%)	1	\$18.15	\$37,749	39
SALES REPRESENTATIVE	31-104-8	6	4	2	1 (50%)	1 (100%)	1	*	*	*
ONE-YEAR TECHNICAL DIPLOMA	TOTAL	41	33	14	12 (86%)	6 (50%)	2	\$18.15	\$37,749	39
SHORT-TERM TECHNICAL DIPLOMA										
RETAIL MARKETING SPECIALIST	30-104-2	*	*	*	*	*	*	*	*	*
MARKETING - SOCIAL MEDIA	30-104-3	29	26	10	8 (80%)	3 (38%)	2	\$12.50	\$25,998	40
FASHION MARKETING SPECIALIST	30-104-4	*	*	*	*	*	*	*	*	*
SALES SPECIALIST	30-104-7	*	*	*	*	*	*	*	*	*
MARKETING - DIGITAL MARKETING PROMOTIONS	30-104-8	*	*	*	*	*	*	*	*	*
DIGITAL MARKETING & INTEGRATED COMMUNICATION	30-104-9	*	*	*	*	*	*	*	*	*
DIGITAL INTERNET MARKETING	30-105-1	*	*	*	*	*	*	*	*	*
CUSTOMER RELATIONSHIP PROFESSIONAL	30-106-8	5	2	1	1 (100%)	1 (100%)	0	*	*	40
IMPORT/EXPORT SPECIALIST	30-138-1	6	4	3	3 (100%)	3 (100%)	0	\$22.28	\$49,000	42
TRANSPORTATION - LOGISTICS	30-182-2	*	*	*	*	*	*	*	*	*
REAL ESTATE BROKER ASSOCIATE	30-194-1	*	*	*	*	*	*	*	*	*
SHORT-TERM TECHNICAL DIPLOMA	TOTAL	57	44	22	19 (86%)	12 (63%)	3	\$21.26	\$48,022	41
MARKETING, SALES AND SERVICE	Cluster Total	364	230	162	139 (86%)	94 (68%)	23	\$18.20	\$40,000	41

* Indicates fewer than 5 reported graduates or fewer than 3 graduates with reported wage information.





SCIENCE, TECHNOLOGY, ENGINEERING **AND MATHEMATICS (STEM)**

Planning, management and provision of scientific research and professional and technical services (physical science, social science, engineering), including laboratory and testing services and research and development

PROGRAM TITLE	Program Number	No. Of Graduates	No. Of Responses	In Labor Force	Employed	Employed Related	Unemployed Seeking	Employed Related Median Wage		
								Hourly	Annually	Avg Hrs/ Week
ASSOCIATE DEGREE										
UTILITIES ENGINEERING TECHNOLOGY	10-468-1	*	*	*	*	*	*	*	*	*
ENERGY & ENVIRONMENTAL ENGINEERING TECHNOLOGY	10-481-4	*	*	*	*	*	*	*	*	*
LABORATORY SCIENCE TECHNICIAN	10-506-5	7	5	2	1 (50%)	1 (100%)	1	*	*	38
CHEMICAL TECHNICIAN	10-603-1	*	*	*	*	*	*	*	*	*
ELECTRONICS	10-605-1	11	7	5	4 (80%)	4 (100%)	1	\$21.50	\$44,717	41
ELECTRONICS - COMPUTER	10-605-3	*	*	*	*	*	*	*	*	k
INDUSTRIAL AUTOMATION & CONTROLS ENGINEERING TECH	10-605-4	7	5	5	5 (100%)	5 (100%)	0	\$28.10	\$58,443	40
ELECTRICAL POWER ENGINEERING TECHNICIAN	10-605-5	7	6	6	6 (100%)	5 (83%)	0	\$16.60	\$34,525	42
BIO-MEDICAL ELECTRONICS	10-605-6	27	15	15	15 (100%)	15 (100%)	0	\$24.50	\$51,580	4
ELECTRONIC ENGINEERING TECHNOLOGY	10-605-7	31	21	19	19 (100%)	18 (95%)	0	\$22.33	\$49,916	43
MECHANICAL DESIGN TECHNOLOGY	10-606-1	133	76	60	57 (95%)	49 (86%)	3	\$21.64	\$45,756	4
MECHANICAL ENGINEERING TECHNOLOGY	10-606-2	16	11	9	9 (100%)	8 (89%)	0	\$22.12	\$49,916	44
CIVIL ENGINEERING TECHNOLOGY	10-607-1	42	33	31	30 (97%)	27 (90%)	1	\$21.00	\$45,756	43
CIVIL ENGINEERING TECHNOLOGY - HIGHWAY TECHNOLOGY	10-607-4	8	8	8	8 (100%)	8 (100%)	0	\$21.00	\$50,306	42
CIVIL ENGINEERING TECHNOLOGY - STRUCTURAL	10-607-5	9	4	4	4 (100%)	4 (100%)	0	\$21.00	\$46,522	4
CIVIL ENGINEERING TECHNOLOGY-FRESH WATER RESOURCES	10-607-9	*	*	*	*	*	*	*	*	
INDUSTRIAL ENGINEERING TECHNOLOGY	10-623-1	*	*	*	*	*	*	*	*	
QUALITY ASSURANCE TECHNICIAN	10-623-2	*	*	*	*	*	*	*	*	
MANUFACTURING ENGINEERING TECHNOLOGY	10-623-3	9	5	2	2 (100%)	2 (100%)	0	*	*	45
APPLIED ENGINEERING TECHNOLOGY	10-623-7	*	*	*	*	*	*	*	*	3
ENGINEERING TECHNOLOGIST	10-623-8	14	10	10	9 (90%)	8 (89%)	1	\$21.16	\$48,000	4
QUALITY ENGINEERING TECHNOLOGY	10-623-9	11	9	9	9 (100%)	7 (78%)	0	\$24.00	\$49,916	40
NUCLEAR TECHNOLOGY	10-624-1	*	*	*	*	*	*	*	*	:
ELECTRICAL ENGINEERING TECHNOLOGY	10-662-1	47	38	23	23 (100%)	19 (83%)	0	\$24.50	\$53,036	4:
ELECTRONIC & COMPUTER ENGINEERING TECHNOLOGY	10-663-2	10	3	0	0 (0%)	0 (0%)	0	*	*	
ELECTRONIC SYSTEMS TECHNOLOGY	10-663-4	*	*	*	*	*	*	*	*	:
ASSOCIATE DEGREE	TOTAL	417	274	222	214 (96%)	192 (90%)	8	\$22.00	\$48.122	42

		o. Of ates	o. Of				yed king	Employ Me	ed Related dian Wage	
PROGRAM TITLE	Program Number	No. Of Graduates	No. Of Responses	In Labor Force	Employed	Employed Related	Unemployed Seeking	Hourly	Annually	Avg Hrs/ Week
ONE-YEAR TECHNICAL DIPLOMA										
MECHANICAL CAD OPERATOR	31-421-3	11	8	0	0 (0%)	0 (0%)	0	*	*	*
ELECTRONIC SERVICE TECHNICIAN	31-605-2	7	4	0	0 (0%)	0 (0%)	0	*	*	*
MECHANICAL COMPUTER AIDED DRAFTING	31-606-1	*	*	*	*	*	*	*	*	*
CAD TECHNICIAN	31-606-2	*	*	*	*	*	*	*	*	*
MECHANICAL CAD DRAFTING	31-606-3	17	13	3	3 (100%)	3 (100%)	0	\$22.95	\$52,500	41
QUALITY PROCESS IMPROVEMENT	31-623-2	*	*	*	*	*	*	*	*	*
ONE-YEAR TECHNICAL DIPLOMA	TOTAL	42	28	5	5 (100%)	4 (80%)	0	\$24.10	\$53,099	42
SHORT-TERM TECHNICAL DIPLOMA										
ELECTRONICS TECHNICIAN FUNDAMENTALS	30-605-1	*	*	*	*	*	*	*	*	*
ELECTRONICS SOLDERING ASSEMBLER	30-605-3	*	*	*	*	*	*	*	*	*
APPLIED MECHANICAL CAD TECHNICIAN	30-606-2	9	8	5	3 (60%)	3 (100%)	2	\$16.82	\$34,983	40
DESIGN AND DRAFTING TECHNOLOGY	30-606-3	15	13	1	1 (100%)	1 (100%)	0	*	*	40
INDUSTRIAL MANUFACTURING ENGINEERING TECHNICIAN	30-623-1	*	*	*	*	*	*	*	*	*
INDUSTRIAL SAFETY ENGINEERING TECHNICAN	30-623-2	*	*	*	*	*	*	*	*	*
MANUFACTURING QUALITY	30-623-4	29	13	11	10 (91%)	10 (100%)	1	\$22.63	\$48,792	41
MANUFACTURING BASICS	30-623-5	*	*	*	*	*	*	*	*	*
PROCESS TECHNICIAN	30-623-7	*	*	*	*	*	*	*	*	*
QUALITY MANUFACTURING	30-623-8	*	*	*	*	*	*	*	*	*
SHORT-TERM TECHNICAL DIPLOMA	TOTAL	70	47	21	18 (86%)	17 (94%)	3	\$22.22	\$46,984	40
SCIENCE, TECHNOLOGY, ENGINEERING AND MATHEMATICS	Cluster Total	529	349	248	237 (96%)	213 (90%)	11	\$22.00	\$48,122	42

^{*} Indicates fewer than 5 reported graduates or fewer than 3 graduates with reported wage information.





TRANSPORTATION, **DISTRIBUTION AND** LOGISTICS

Planning, management, and movement of people, materials, and goods by road, pipeline, air, rail and water, including related professional support services such as transportation infrastructure planning and management, logistics, mobile equipment and facility maintenance

		No. Of Graduates	No. Of Responses				Unemployed Seeking	Employ Mo	yed Related edian Wage	
PROGRAM TITLE	Program Number	Gra	Resp	In Labor Force	Employed	Employed Related	Unem	Hourly	Annually	Avg Hrs/ Week
ASSOCIATE DEGREE										
SUPPLY CHAIN MANAGEMENT	10-182-1	61	43	39	38 (97%)	28 (74%)	1	\$21.50	\$46,898	43
AERONAUTICS-PILOT TRAINING	10-402-1	10	7	7	7 (100%)	7 (100%)	0	\$18.00	\$46,796	48
AIRCRAFT ELECTRONICS	10-402-2	7	3	3	2 (67%)	2 (100%)	1	*	*	42
AUTO COLLISION REPAIR AND REFINISHING TECHNOLOGY	10-405-1	7	5	4	4 (100%)	3 (75%)	0	\$16.00	\$38,269	42
VEHICLE REFINISHING & REPAIR TECHNOLOGY	10-405-3	5	5	5	5 (100%)	5 (100%)	0	\$16.00	\$34,109	42
DIESEL EQUIPMENT TECHNOLOGY	10-412-1	41	20	18	18 (100%)	15 (83%)	0	\$21.00	\$46,796	45
DIESEL TECHNOLOGY	10-412-2	8	5	5	5 (100%)	4 (80%)	0	\$25.00	\$51,996	40
DIESEL MEDIUM AND HEAVY TRUCK TECHNOLOGY	10-412-3	*	*	*	*	*	*	*	*	*
AIRCRAFT ELECTRONICS	10-486-1	*	*	*	*	*	*	*	*	*
AUTOMOTIVE TECHNOLOGY	10-602-3	50	20	14	14 (100%)	10 (71%)	0	\$16.25	\$33,797	40
AUTOMOTIVE TECHNOLOGY - IMPORTS	10-602-4	5	3	2	2 (100%)	1 (50%)	0	*	*	*
AUTOMOTIVE TECHNOLOGY - GM ASEP	10-602-5	21	17	16	16 (100%)	14 (88%)	0	\$18.50	\$44,197	44
AUTOMOTIVE TECHNOLOGY - COMPREHENSIVE	10-602-6	15	7	7	7 (100%)	6 (86%)	0	\$19.00	\$39,517	40
ASSOCIATE DEGREE	TOTAL	234	138	123	120 (98%)	96 (80%)	3	\$18.65	\$43,287	43

Continued on next page...



		No. Of Graduates	No. Of Responses				Unemployed Seeking	Employ Mo	/ed Related edian Wage	
PROGRAM TITLE	Program Number	Gra	Resp	In Labor Force	Employed	Employed Related	Unem	Hourly	Annually	Avg Hrs/ Week
TWO-YEAR TECHNICAL DIPLOMA										
AIRFRAME & POWERPLANT MECHANICS	32-402-1	22	19	12	12 (100%)	11 (92%)	0	\$19.00	\$39,777	41
AUTO COLLICION DEPAID AND	32-404-2	138	82	74	70 (95%)	61 (87%)	4	\$15.00	\$34,629	43
AUTO COLLISION REPAIR AND REFINISHING TECHNICIAN	32-405-1	17	6	5	5 (100%)	4 (80%)	0	\$15.00	\$31,198	40
DIESEL & HEAVY EQUIPMENT TECHNICIAN	32-412-1	60	36	33	33 (100%)	28 (85%)	0	\$20.00	\$48,616	46
DIESEL POWER GENERATION MARINE SERVICE (FABTECH)	32-412-2	*	*	*	*	*	*	*	*	*
DIESEL CONSTRUCTION EQUIPMENT SERVICE (FABTECH)	32-412-3	11	4	4	4 (100%)	4 (100%)	0	\$21.64	\$56,260	46
AUTOMOTIVE TECHNICIAN - IMPORTS	32-602-1	*	*	*	*	*	*	*	*	*
TWO-YEAR TECHNICAL DIPLOMA	TOTAL	251	147	128	124 (97%)	108 (87%)	4	\$17.00	\$37,437	43
ONE-YEAR TECHNICAL DIPLOMA										
SUPPLY CHAIN ASSISTANT	31-182-1	*	*	*	*	*	*	*	*	*
AERONAUTICS - PROFESSIONAL PILOT	31-402-1	*	*	*	*	*	*	*	*	*
AIRFRAME MECHANIC	31-402-2	*	*	*	*	*	*	*	*	*
POWER PLANT MECHANIC	31-402-3	*	*	*	*	*	*	*	*	*
AUTOMOTIVE SERVICE TECHNICIAN	31-404-2	18	11	6	6 (100%)	4 (67%)	0	\$18.50	\$38,477	40
AUTOMOTIVE MAINTENANCE TECHNICIAN	31-404-3	95	62	33	29 (88%)	21 (72%)	4	\$15.25	\$34,707	43
AUTO COLLISION REPAIR & REFINISH TECHNICIAN	31-405-1	38	22	18	17 (94%)	11 (65%)	1	\$16.00	\$39,309	44
DIESEL EQUIPMENT MECHANIC	31-412-1	51	44	32	32 (100%)	32 (100%)	0	\$20.00	\$46,786	47
DIESEL AND HEAVY EQUIPMENT TECHNICIAN ASSISTANT	31-412-2	12	12	2	1 (50%)	1 (100%)	1	*	*	*
DIESEL & POWER TRAIN SERVICING	31-412-3	15	9	8	8 (100%)	8 (100%)	0	\$23.00	\$47,836	41
DIESEL TRUCK MECHANIC	31-412-5	12	12	3	3 (100%)	3 (100%)	0	\$16.00	\$29,118	40
DIESEL HEAVY EQUIPMENT TECHNICIAN	31-412-6	7	3	3	2 (67%)	2 (100%)	1	*	*	55
DIESEL ENGINE SERVICE TECHNICIAN (FABTECH)	31-412-7	14	8	8	8 (100%)	7 (88%)	0	\$21.00	\$49,136	44
DIESEL MEDIUM AND HEAVY TRUCK TECHNICIAN	31-412-8	5	1	1	1 (100%)	0 (0%)	0	*	*	*
MOTORCYCLE, MARINE & OUTDOOR POWER PRODUCTS	31-461-2	21	16	11	11 (100%)	9 (82%)	0	\$19.00	\$43,677	45
OUTDOOR POWER EQUIPMENT TECHNICIAN	31-461-3	10	8	7	6 (86%)	6 (100%)	1	\$14.42	\$29,991	40
MARINE REPAIR TECHNICIAN	31-461-4	9	9	7	7 (100%)	3 (43%)	0	\$20.50	\$45,964	44
POWER PLANT MECHANIC	31-486-2	*	*	*	*	*	*	*	*	*
AUTO MAINTENANCE TECHNICIAN	31-602-3	14	8	8	8 (100%)	7 (88%)	0	\$13.46	\$28,000	40
ONE-YEAR TECHNICAL DIPLOMA	TOTAL	331	232	154	146 (95%)	121 (83%)	8	\$18.00	\$41,597	44
SHORT-TERM TECHNICAL DIPLOMA										
SUPPLY MANAGEMENT	30-182-1	5	3	3	3 (100%)	3 (100%)	0	\$25.75	\$59,000	42
AUTOMOTIVE MAINTENANCE & LIGHT REPAIR TECHNICIAN	30-404-1	23	22	10	7 (70%)	4 (57%)	3	\$13.00	\$29,638	45
AUTOMOTIVE SERVICE TECHNICIAN - LEVEL 2	30-404-2	15	14	0	0 (0%)	0 (0%)	0	*	*	*
TRUCK DRIVING	30-458-1	371	209	197	187 (95%)	165 (88%)	10	\$20.00	\$54,596	53
AUTOMOTIVE MAINTENANCE & LIGHT REPAIR TECHNICIAN	30-602-3	52	38	3	2 (67%)	2 (100%)	1	*	*	40
DRIVER AND SAFETY EDUCATION CERTIFICATION	30-812-1	10	9	9	8 (89%)	7 (88%)	1	\$18.46	\$48,000	53
SHORT-TERM TECHNICAL DIPLOMA	TOTAL	476	295	222	207 (93%)	181 (87%)	15	\$20.00	\$54,206	52
TRANSPORTATION, DISTRIBUTION AND LOGISTICS	Cluster Total	1,292	812	627	597 (95%)	506 (85%)	30	\$19.00	\$44,717	46

* Indicates fewer than 5 reported graduates or fewer than 3 graduates with reported wage information.



GENERAL EDUCATION

		No. Of Graduates	No. Of ponses				Unemployed Seeking		ed Related dian Wage	
PROGRAM TITLE	Program Number	Gra	Resp	In Labor Force	Employed	Employed Related	Unem	Hourly	Annually	Avg Hrs/ Week
ASSOCIATE DEGREE										
TECHNICAL STUDIES-JOURNEY WORKER	10-499-5	35	16	14	14 (100%)	13 (93%)	0	\$33.51	\$76,879	43
INDIVIDUALIZED TECHNICAL STUDIES	10-825-1	43	28	22	22 (100%)	18 (82%)	0	\$21.40	\$46,360	43
ASSOCIATE DEGREE	TOTAL	78	44	36	36 (100%)	31 (86%)	0	\$28.41	\$69,967	43
LIBERAL ARTS - ASSOCIATE OF ARTS	20-800-1	312	174	124	114 (92%)	28 (25%)	10	\$15.50	\$32,238	39
LIBERAL ARTS - ASSOCIATE OF SCIENCE	20-800-2	197	61	29	29 (100%)	7 (24%)	0	\$15.50	\$33,277	41
LIBERAL ARTS	TOTAL	509	235	153	143 (93%)	35 (24%)	10	\$15.50	\$32,757	40
GENERAL EDUCATION	Cluster Total	587	279	189	179 (95%)	66 (37%)	10	\$19.79	\$41,402	41

GRAND TOTALS FOR ALL CAREER CLUSTERS

PROGRAM TITLE	Program Number	No. Of Graduates	No. Of Responses	In Labor Force	Employed	Employed Related	Unemployed Seeking		red Related edian Wage Annually	Avg Hrs/ Week
ALL ASSOCIATE DEGREE/ALL CLUSTERS	TOTAL	9,295	5,803	4,882	4,582 (94%)	3,831 (84%)	300	\$21.00	\$45,756	41
ALL LIBERAL ARTS/ALL CLUSTERS	TOTAL	509	235	153	143 (93%)	35 (24%)	10	\$15.50	\$32,757	40
ALL SHORT-TERM TECHNICAL DIPLOMA/ ALL CLUSTERS	TOTAL	10,545	6,808	3,031	2,809 (93%)	2,072 (74%)	222	\$16.12	\$37,398	44
ALL ONE-YEAR TECHNICAL DIPLOMA/ALL CLUSTERS	TOTAL	4,932	3,512	2,137	1,982 (93%)	1,584 (80%)	155	\$17.50	\$38,230	42
ALL TWO-YEAR TECHNICAL DIPLOMA/ALL CLUSTERS	TOTAL	512	304	265	258 (97%)	224 (87%)	7	\$18.75	\$41,555	43
ALL PROGRAMS ALL CLUSTERS	Total	25,793	16,662	10,468	9,774	7,746	694	\$19.09	\$42,006	42

APPENDIX B: METHODOLOGY AND DEFINITIONS

Wisconsin's 16 technical colleges surveyed the entire population of 2019 technical college graduates: 25,793 graduates received surveys, with 16,622 responding, resulting in a response rate of 64.6%. A copy of the survey instrument can be found in Appendix C. Basic concepts and measures used throughout the report are defined here.

Information in this report summarizes the responses of graduates who were in the labor force, including all employed and unemployed respondents, except those who were unemployed and not seeking employment. A person was considered employed if they worked for pay or profit, full- or part-time, at the time of survey completion. Full-time employment is defined as 35 or more hours per week; part-time is less than 35 hours per week.

The survey asked respondents to classify their jobs as related, or not related, to the training they received. In the information beginning on page 2, those who indicated their job was related to the training they received were counted in the "employed-related" category, a subset of the "employed" category.

The median salary for graduates of a given program was calculated based on respondents who were employed full-time in jobs related to their training. The median salary is the mid-point of salaries reported, with half of the salaries below, and half above the mid-point. A minimum of three employed-related respondents must have reported their salary in order for a median to be published. If there were no survey responses for a program or fewer than five graduates in a program, then no labor force or employment data is published, indicated by an asterisk.

Throughout this report, percentages may not total 100 due to rounding.

APPENDIX C: SURVEY INSTRUMENT

Please check one answer.

1.	How do you feel about the training you received at our school?			ase list the follow Job Title:	ing job inf	formation:
	 □ Very Satisfied □ Satisfied □ Unsatisfied □ Very Unsatisfied 		B.	Name of employ	ver:	
2.	What was your primary reason for attending our school?			Company or	r Firm	
	□ Preparation for getting a job□ Career change			Work address:		
	☐ Improvement of existing job skills ☐ Preparation for further education ☐ Personal interest			Street		
	Other:			City	State	Zip
3.	Which <u>one</u> of the below <u>best</u> describes your present status?			Name of immed	iate superv	visor:
	 □ Employed (including active military service) □ Not employed, but seeking □ Not available for employment, student 		C.	First name What is your pre		
	 □ Not available for employment, family responsibilities □ Not available for employment, disabled 			DEDUCTIONS: OVERTIME. P.	? DO NO	Γ INCLUDE
	□ Not available for employment, other:			\$ Hr	\$	_ Wk
NΩ	TE: If you are currently employed, please			\$ Mo	\$	Yr
	tinue with Question 4. If not employed, stop		D.	How many hour average work we		ork during an
4.	When did you start working in your present occupation?			Hr / W	ľk	
	 □ Before enrolling at our college □ While attending our college □ After leaving our college 	retur	n th	ou very much for is completed for e as soon as possi	m in the po	
5.	Is your job related to the training you received at our college?					
	 ☐ Yes ☐ No ☐ Yes, I work as an EMT or Firefighter, but it is NOT my primary occupation 					

INDEX TO DATA TABLES

PROGRAM NAME (ALPHABETICALLY)	PAGE NUMBER
ACCELERATED - HUMAN RESOURCE MANAGEMENT	13
ACCELERATED - LEADERSHIP	13
ACCELERATED - LEAN ORGANIZATIONS	13
ACCELERATED - SUPERVISION	13
ACCOUNTING	17
ACCOUNTING ASSISTANT	17
ADDICTION STUDIES	23
ADMINISTRATIVE PROFESSIONAL	12
ADMINISTRATIVE SUPPORT PROFESSIONAL	13
ADVANCED EMT	27
ADVERTISING SPECIALIST	31
AERONAUTICS - PROFESSIONAL PILOT	35
AERONAUTICS-PILOT TRAINING	34
AESTHETICIAN	23
AESTHETICIAN	23
AGRI-BUSINESS	6
AGRIBUSINESS AGRONOMY TECHNICIAN	7
AGRIBUSINESS DAIRY TECHNICIAN	7
AGRIBUSINESS MANAGEMENT TECHNICIAN	7
AGRIBUSINESS SCIENCE & TECHNOLOGY - AGBUS MGMT	6
AGRIBUSINESS SCIENCE & TECHNOLOGY - AGRONOMY	6
AGRIBUSINESS SCIENCE & TECHNOLOGY - ANIMAL SCIENCE	6
AGRIBUSINESS SPECIALIST	7
AGRI-BUSINESS/SCIENCE TECHNOLOGY	6
AGRICULTURAL EQUIPMENT TECHNOLOGY	6
AGRICULTURAL POWER & EQUIPMENT TECHNICIAN	7
AGRICULTURE EQUIPMENT SERVICE TECHNICIAN	7
AGRICULTURE EQUIPMENT TECHNICIAN	7
AGRICULTURE POWER EQUIPMENT	6
AGRICULTURE POWER EQUIPMENT	6
AGRICULTURE SYSTEMS MANAGEMENT	7
AGRICULTURE TECHNICIAN	7
AGRISCIENCE TECHNICIAN	6
AGRONOMY	7
AGRONOMY TECHNICIAN	7
AIR COND, HTG & REFRIG TECHNOLOGY	8
AIRCRAFT ELECTRONICS	34
AIRCRAFT ELECTRONICS	34
AIRFRAME & POWERPLANT MECHANICS	35
AIRFRAME MECHANIC	35
ANESTHESIA TECHNOLOGY	18
ANIMAL SCIENCE MANAGEMENT	6
ANIMATION	11
APPLIANCE TECHNICIAN	29
APPLIED ENGINEERING TECHNOLOGY	32
APPLIED MECHANICAL CAD TECHNICIAN	33
ARBORICULTURE/URBAN FORESTRY TECHNICIAN	6

ARCHITECTURAL - STRUCTURAL ENGINEERING TECHNICIAN	8
ARCHITECTURAL DESIGN & TECHNOLOGY	8
ARCHITECTURAL DRAFTING/CONSTRUCTION TECHNOLOGY	8
ARCHITECTURAL STRUCTURAL DESIGN	8
ARCHITECTURAL TECHNOLOGY	8
ARCHITECTURAL WOODWORKING/CABINETMAKING	9
ARCHITECTURAL-COMMERCIAL DESIGN	8
AUDIO ENGINEER	11
AUDIO PRODUCTION	11
AUTISM TECHNICIAN	15
AUTO COLLISION REPAIR & REFINISH TECHNICIAN	35
AUTO COLLISION REPAIR AND REFINISHING TECHNICIAN	35
AUTO COLLISION REPAIR AND REFINISHING TECHNOLOGY	34
AUTO MAINTENANCE TECHNICIAN	35
AUTOMATED BUILDING SYSTEMS	9
AUTOMATED MANUFACTURING SYSTEMS TECHNOLOGY	28
AUTOMATED PACKAGING SYSTEMS TECHNICIAN	28
AUTOMATION FOR INDUSTRIAL SYSTEMS	28
AUTOMATION SYSTEMS TECHNOLOGY	28
AUTOMOTIVE MAINTENANCE & LIGHT REPAIR TECHNICIAN	35
AUTOMOTIVE MAINTENANCE & LIGHT REPAIR TECHNICIAN	35
AUTOMOTIVE MAINTENANCE TECHNICIAN	35
AUTOMOTIVE SERVICE TECHNICIAN	35
AUTOMOTIVE SERVICE TECHNICIAN - LEVEL 2	35
AUTOMOTIVE TECHNICIAN	35
AUTOMOTIVE TECHNICIAN - IMPORTS	35
AUTOMOTIVE TECHNOLOGY	34
AUTOMOTIVE TECHNOLOGY - COMPREHENSIVE	34
AUTOMOTIVE TECHNOLOGY - GM ASEP	34
AUTOMOTIVE TECHNOLOGY - IMPORTS	34
BAKING & DECORATIVE ARTS	21
BAKING & PASTRY ARTS	21
BAKING & PASTRY MANAGEMENT	21
BAKING AND PASTRY PRODUCTION	21
BAKING PRODUCTION	21
BANKING & FINANCIAL SERVICES	17
BARBER	23
BARBER TECHNOLOGIST	23
BASIC EARLY CHILDHOOD EDUCATOR	15
BASIC INDUSTRIAL POWER	29
BASIC MACHINING	29
BASIC WELDING	29
BILLING AND POSTING CLERK	17
BIO-MEDICAL ELECTRONICS	32
BIOTECHNOLOGY LABORATORY SUPPORT ASSISTANT	19
BIOTECHNOLOGY LABORATORY TECHNICIAN	18
BOOKKEEPER	17
BRICKLAYING	9
BRICKLAYING & MASONRY	9
BRICKLAYING/MASONRY	9

BROADBAND INTERNET TECHNICIAN	25	CULINARY ASSISTANT	21
BROADBAND TECHNOLOGIES	25	CULINARY ASSISTANT	21
BROADCAST CAPTIONING	12	CULINARY MANAGEMENT	21
BUILDING MAINTENANCE & CONSTRUCTION	9	CULINARY PRODUCTION SPECIALIST	21
BUILDING SCIENCE & ENERGY MANAGEMENT	8	CUSTODIAL SERVICES	9
BUILDING SERVICES	9	CUSTOMER RELATIONSHIP PROFESSIONAL	31
BUILDING TRADES - CARPENTRY	9	DAIRY HERD MANAGEMENT	7
BUSINESS ANALYST	12	DAIRY SCIENCE	6
BUSINESS MANAGEMENT	12	DAIRY SCIENCE	7
BUSINESS MANAGEMENT	13	DENTAL ASSISTANT	19
BUSINESS MANAGEMENT EMBEDDED DIPLOMA	13	DENTAL ASSISTANT - SHORT TERM	19
BUSINESS OPERATIONS	13	DENTAL HYGIENIST	18
BUSINESS SERVICES MANAGER	13	DENTAL TECHNICIAN	19
CABINETMAKING & MILLWORK	29	DESIGN & GRAPHIC TECHNOLOGY	31
CABINETMAKING/MILLWORK	9	DESIGN AND DRAFTING TECHNOLOGY	33
CAD TECHNICIAN	33	DIAGNOSTIC MEDICAL SONOGRAPHY	18
CANCER INFORMATION MANAGEMENT	18	DIAGNOSTIC MEDICAL SONOGRAPHY & VASCULAR	18
CARDIOVASCULAR TECHNOLOGY - INVASIVE	18	DIESEL & HEAVY EQUIPMENT TECHNICIAN	35
CARPENTRY	9	DIESEL & POWER TRAIN SERVICING	35
CARPENTRY TECHNIQUES	9	DIESEL AND HEAVY EQUIPMENT TECHNICIAN ASSISTANT	35
CENTRAL SERVICE TECHNICIAN	19	DIESEL CONSTRUCTION EQUIPMENT SERVICE (FABTECH)	35
CHEMICAL TECHNICIAN	32	DIESEL ENGINE SERVICE TECHNICIAN (FABTECH)	35
CHILD CARE SERVICES	15	DIESEL EQUIPMENT MECHANIC	35
CHIROPRACTIC SPECIALIST	18	DIESEL EQUIPMENT TECHNOLOGY	34
CISCO SYSTEM ADMINISTRATOR	25	DIESEL HEAVY EQUIPMENT TECHNICIAN	35
CIVIL ENGINEERING TECHNOLOGY	32	DIESEL MEDIUM AND HEAVY TRUCK TECHNICIAN	35
CIVIL ENGINEERING TECHNOLOGY - HIGHWAY TECHNOLOGY	32	DIESEL MEDIUM AND HEAVY TRUCK TECHNOLOGY	34
CIVIL ENGINEERING TECHNOLOGY - STRUCTURAL	32	DIESEL POWER GENERATION MARINE SERVICE (FABTECH)	35
CIVIL ENGINEERING TECHNOLOGY-FRESH WATER RESOURCES	32	DIESEL TECHNOLOGY	34
CLERICAL AIDE	13	DIESEL TRUCK MECHANIC	35
CNC MACHINE OPERATOR/PROGRAMMER	29	DIETARY MANAGER	19
CNC PRODUCTION TECHNICIAN	29	DIETETIC TECHNICIAN	18
CNC PROGRAMMER	29	DIGITAL IMAGING	11
CNC SETUP TECHNICIAN	29	DIGITAL INTERNET MARKETING	31
CNC TECHNICIAN	28	DIGITAL MARKETING	31
CNC/TOOL & DIE TECHNOLOGIES	28	DIGITAL MARKETING	31
COMMUNITY-BASED RESIDENTIAL FACILITY CAREGIVER	19	DIGITAL MARKETING & INTEGRATED COMMUNICATION	31
COMPUTER DRAFTING - MECHANICAL	29	DIGITAL MEDIA PRODUCTION	11
COMPUTER SIMULATION & GAMING	24	DIGITAL MEDIA TECHNOLOGY	11
CONSTRUCTION & REMODELING	9	DIRECT ENTRY MIDWIFE	18
CONSTRUCTION AND CABINETMAKING	9	DRIVER AND SAFETY EDUCATION CERTIFICATION	35
CONSTRUCTION ESSENTIALS	9	EARLY CHILDHOOD ASSISTANT TEACHER	15
CONSTRUCTION MANAGEMENT - CARPENTRY	8	EARLY CHILDHOOD DIPLOMA	15
CONSTRUCTION MANAGEMENT - ELECTRICITY	8	EARLY CHILDHOOD EDUCATION	15
CONSTRUCTION MANAGEMENT TECHNOLOGY	8	EARLY CHILDHOOD EDUCATION PRESCHOOL	15
CONSTRUCTION TECHNOLOGIES	9	E-BUSINESS TECHNOLOGY ANALYST	24
CONSTRUCTION TRADES TECHNICAL DIPLOMA	9	ELECTRICAL ENGINEERING TECHNOLOGY	32
CORRECTIONS SPECIALIST	27	ELECTRICAL MAINTENANCE	29
COSMETOLOGY	23	ELECTRICAL POWER DISTRIBUTION	9
COURT REPORTING	27	ELECTRICAL POWER ENGINEERING TECHNICIAN	32
CRIMINAL JUSTICE - CORRECTIONAL OFFICER	27	ELECTRICITY	9
CRIMINAL JUSTICE - CORRECTIONS	27	ELECTRICITY	9
CRIMINAL JUSTICE - LAW ENFORCEMENT	27	ELECTROMECHANICAL MAINTENANCE TECHNICIAN	29
CRIMINAL JUSTICE - LAW ENFORCEMENT 2	27	ELECTROMECHANICAL TECHNOLOGY	28
CRIMINAL JUSTICE 720 EMBEDDED ACADEMY	27	ELECTRONIC & COMPUTER ENGINEERING TECHNOLOGY	32
CRIMINAL JUSTICE CORRECTIONS & COMMUNITY ADVOCACY	27	ELECTRONIC ENGINEERING TECHNOLOGY	32
CRIMINAL JUSTICE STUDIES	27	ELECTRONIC SERVICE TECHNICIAN	33
CRIMINAL JUSTICE-LAW ENFORCEMENT 720 ACADEMY	27	ELECTRONIC SYSTEMS TECHNOLOGY	32
CROP SCIENCE	6	ELECTRONICS	32
CULINARY AND BAKING BASICS TECHNICAL DIPLOMA	21	ELECTRONICS - COMPUTER	32
CULINARY ARTS	21	ELECTRONICS SOLDERING ASSEMBLER	33

ELECTRONICS TECHNICIAN FUNDAMENTALS	33	HEALTH CARE BUSINESS SERVICES	12
EMERGENCY MEDICAL TECHNICIAN	27	HEALTH CARE SERVICES MANAGEMENT	18
EMERGENCY MEDICAL TECHNICIAN - PARAMEDIC	27	HEALTH CARE TECHNICIAN	19
EMERGENCY SERVICES MANAGEMENT	27	HEALTH INFORMATICS & INFORMATION MANAGEMENT	18
EMS LEADERSHIP AND MANAGEMENT	27	HEALTH INFORMATION MANAGEMENT	18
ENERGY & ENVIRONMENTAL ENGINEERING TECHNOLOGY	32	HEALTH INFORMATION MANAGEMENT & TECHNOLOGY	18
ENERGY MANAGEMENT TECHNOLOGY	8	HEALTH INFORMATION TECHNOLOGY	18
ENGINEERING TECHNOLOGIST	32	HEALTH NAVIGATOR	18
ENOLOGY	6	HEALTH OFFICE PROFESSIONAL	13
ENTREPRENEURSHIP	13	HEALTH UNIT COORDINATOR	19
ENTRY LEVEL MACHINING	29	HEALTHCARE RECEPTIONIST	13
ENVIRONMENTAL ENGINEERING - WASTE & WATER TECH	7	HEALTHCARE RECEPTIONIST	13
ENVIRONMENTAL HEALTH & WATER QUALITY TECHNOLOGY	7	HEATING, VENTILATION & AIR CONDITIONING/REFRIGERAT	9
E-PRODUCTION	11	HEATING/AIR CONDITIONING/REFRIGERATION TECHNICIAN	9
EVENT MANAGEMENT	21	HORTICULTURE	6
FACILITIES MAINTENANCE	9	HORTICULTURE TECHNICIAN	7
FARM BUSINESS & PRODUCTION MANAGEMENT	7	HORTICULTURE/LANDSCAPE SPECIALIST	7
FARM OPERATION		HOSPITALITY ASSISTANT	•
	7	· · · · · · · · · · · · · · · · · · ·	21
FARM OPERATIONS & MANAGEMENT - AG MECHANICS FARM OPERATIONS & MANAGEMENT - CROP OPERATIONS	7	HOSPITALITY MANAGEMENT	21
	7	HOSPITALITY MANAGEMENT	19
FARM OPERATIONS & MANAGEMENT - DAIRY	7	HOSPITALITY MANAGEMENT	21
FARM OPERATIONS & MANAGEMENT - DAIRY TECHNICIAN	7	HOSPITALITY SPECIALIST	21
FARM PRODUCTION - DAIRY SCIENCE	6	HOTEL/HOSPITALITY MANAGEMENT	19
FASHION MARKETING	31	HUMAN RESOURCE MANAGEMENT	12
FASHION MARKETING SPECIALIST	31	HUMAN RESOURCE PROFESSIONAL	13
FINANCE	17	HUMAN RESOURCES	12
FINANCIAL SERVICES	17	HUMAN RESOURCES AND PAYROLL GENERALIST	13
FINANCIAL SERVICES CUSTOMER REPRESENTATIVE	17	HUMAN RESOURCES ASSISTANT	13
FINANCIAL SERVICES REPRESENTATIVE	17	HUMAN SERVICES ASSISTANT	23
FIRE MEDIC	27	HUMAN SERVICES ASSOCIATE	23
FIRE PROTECTION TECHNICIAN	27	HVAC INSTALLATION TECHNICIAN	99
FIRE SCIENCE	27	HVAC TECHNICAL DIPLOMA	9
FIRE SERVICE CERTIFICATION	27	IMPORT/EXPORT SPECIALIST	31
FIREFIGHTER TECHNICIAN	27	INDIVIDUALIZED TECHNICAL STUDIES	36
FITNESS AND RECREATION MANAGEMENT	21	INDUSTRIAL & ELECTRICAL TECHNICIAN	29
FITNESS AND WELLNESS SPECIALIST	21	INDUSTRIAL AUTOMATION & CONTROLS ENGINEERING TECH	32
FLUX CORED ARC WELDING (FCAW)	29	INDUSTRIAL ELECTRONICS AND MAINTENANCE	29
FOOD PRODUCTION ASSISTANT	21	INDUSTRIAL ELECTRONICS AND MAINTENANCE	29
FOOD SERVICE ASSISTANT	21	INDUSTRIAL ELECTRONICS TECHNICIAN	29
FOOD SERVICE PRODUCTION	21	INDUSTRIAL ENGINEERING TECHNOLOGY	32
FORENSIC SCIENCE	27	INDUSTRIAL MACHINE CONTROLS	29
FOUNDATIONS OF LODGING AND HOSPITALITY MANAGEMENT	21	INDUSTRIAL MAINTENANCE MECHANIC	29
FOUNDATIONS OF TEACHER EDUCATION	15	INDUSTRIAL MAINTENANCE TECHNICIAN	28
FRONT END WEB DEVELOPER	25	INDUSTRIAL MANUFACTURING ENGINEERING TECHNICIAN	33
FUNERAL SERVICE	23	INDUSTRIAL MECHANIC	29
GAS METAL ARC WELDING (GMAW)	29	INDUSTRIAL MECHANIC - HVAC	29
GAS TUNGSTEN ARC WELDING (GTAW)	29	INDUSTRIAL MECHANICAL TECHNICIAN	28
GAS UTILITY CONSTRUCTION & SERVICE	9	INDUSTRIAL SAFETY ENGINEERING TECHNICAN	33
GENERAL ACCOUNTANCY	17	INDUSTRIAL WELDING TECHNOLOGY	28
GEOSPATIAL SURVERYING TECHNICIAN	8	INFORMATION TECHNOLOGY JUNIOR WEB DEVELOPER	25
GERONTOLOGY	18	INSTRUCTIONAL ASSISTANT	15
GLOBAL BUSINESS	31	INSURANCE	17
GOLF COURSE MANAGEMENT			
GRAPHIC AND WEB DESIGN	21	INTERACTIVE MEDIA INTERACTIVE MEDIA DESIGN	11
	11		11
GRAPHIC COMMUNICATION TECHNOLOGIES	11	INTERIOR DESIGN	11
GRAPHIC COMMUNICATION TECHNOLOGIES	11	INTERIOR DESIGN - KITCHEN & BATH DESIGN	11
GRAPHIC COMMUNICATIONS	11	INTERPRETER TECHNICIAN	23
GRAPHIC DESIGN	11	IT - CLOUD SUPPORT ASSOCIATE	24
HEALTH AND WELLNESS	18	IT - COMPUTER SUPPORT SPECIALIST	24
HEALTH AND WELLNESS PROMOTION	18	IT - CYBERSECURITY SPECIALIST	24
HEALTH AND WELLNESS TECHNICIAN	19	IT - DATABASE SPECIALIST	24

IT - DATABASE SPECIALIST	25	MANUFACTURING INFORMATION TECHNOLOGY SPECIALIST	28
IT - DESKTOP SUPPORT TECHNICIAN	25	MANUFACTURING MANAGEMENT	12
IT - FUNDAMENTALS OF NETWORK SECURITY	25	MANUFACTURING OPERATIONS MANAGEMENT	12
IT - FUNDAMENTALS OF NETWORK SECURITY	25	MANUFACTURING QUALITY	33
IT - FUNDAMENTALS OF NETWORKING	25	MANUFACTURING SYSTEMS MAINTENANCE TECHNICIAN	28
IT - HELP DESK	25	MARINE REPAIR TECHNICIAN	35
IT - HELP DESK SUPPORT SPECIALIST	25	MARKETING	31
IT - INFORMATION SYSTEMS SECURITY SPECIALIST	24	MARKETING - DIGITAL MARKETING PROMOTIONS	31
IT - JUNIOR DEVELOPER	25	MARKETING - SOCIAL MEDIA	31
IT - MICROSOFT .NET PROGRAMMER	25	MASONRY	9
IT - MOBIL F APPLICATIONS DEVELOPER	24	MECHANICAL & COMPUTER DRAFTING	29
IT - MOBILE PROGRAMMER	25	MECHANICAL CAD DRAFTING	33
IT - NETWORK SPECIALIST	24	MECHANICAL CAD OPERATOR	33
IT - NETWORK SYSTEMS TECHNICIAN	25	MECHANICAL COMPUTER AIDED DRAFTING	33
IT - NETWORK TECHNICIAN	25	MECHANICAL DESIGN TECHNOLOGY	32
IT - SOFTWARE DEVELOPER	24	MECHANICAL ENGINEERING TECHNOLOGY	32
IT - SOFTWARE DEVELOPMENT SPECIALIST	25	MECHANICAL MAINTENANCE	32 29
IT - SYSTEMS ADMINISTRATION SPECIALIST	24	MECHATRONICS	29
IT - USER SUPPORT TECHNICIAN		MECHATRONICS BASICS	
IT - VIRTUALIZATION SYSTEM ADMINISTRATOR	25	MEDICAL ADMINISTRATIVE CODER	29
	25		12
IT - WEB DESIGNER	24	MEDICAL ADMINISTRATIVE PROFESSIONAL	12
IT - WEB DEVELOPER	24	MEDICAL ADMINISTRATIVE SPECIALIST	12
IT - WEB DEVELOPMENT SPECIALIST	25	MEDICAL ADMINISTRATIVE SPECIALIST	12
IT - WEB PROGRAMMER	25	MEDICAL ASSISTANT	19
IT - WEB SOFTWARE DEVELOPER	24	MEDICAL BILLING	13
IT NETWORKING & INFRASTRUCTURE ADMINISTRATION	25	MEDICAL BILLING	13
IT WEB DESIGNER/DEVELOPER	25	MEDICAL BILLING SPECIALIST	13
IT-COMPUTER SUPPORT TECHNICIAN	25	MEDICAL BILLING SPECIALIST	13
IT-INFORMATION SYSTEMS SECURITY SPECIALIST	24	MEDICAL CODER	19
IT-NETWORK COMMUNICATIONS SPECIALIST	24	MEDICAL CODING SPECIALIST	19
IT-NETWORK SECURITY SPECIALIST	24	MEDICAL INTERPRETER	23
IT-NETWORK SYSTEMS ADMINISTRATION	24	MEDICAL LABORATORY TECHNICIAN	18
IT-TECHNICAL SUPPORT SPECIALIST	24	MEDICAL OFFICE ASSISTANT	13
IT-WEB & SOFTWARE DEVELOPER	24	MEDICAL OFFICE MANAGEMENT	12
IT-WEB DEVELOPMENT & DESIGN SPECIALIST	24	MEDICAL OFFICE SPECIALIST	13
KITCHEN STEWARD	21	MEDICAL OFFICE SPECIALIST	13
LABORATORY SCIENCE ASSISTANT	7	MEDICATION ASSISTANT	19
LABORATORY SCIENCE TECHNICIAN	7	METAL FABRICATION	29
LABORATORY SCIENCE TECHNICIAN	19	METAL FABRICATION/WELDING	29
LABORATORY SCIENCE TECHNICIAN	32	MICROSOFT OFFICE	13
LANDSCAPE HORTICULTURE	6	MICROSOFT SYSTEM ADMINISTRATOR	25
LANDSCAPE HORTICULTURE TECHNICIAN	7	MOBILE ANDROID	25
LANGUAGE INTERPRETER FOR HEALTH SERVICES	23	MOBILE DESIGNER	11
LAW ENFORCEMENT RECRUIT	27	MOTORCYCLE, MARINE & OUTDOOR POWER PRODUCTS	35
LEADERSHIP & SUPERVISION PROFESSIONAL	13	MULTI AXIS CNC MILLING	29
LEADERSHIP DEVELOPMENT	12	MUSIC OCCUPATIONS	11
LEADERSHIP ESSENTIALS	13	NAIL TECHNICIAN	23
LEGAL ADMINISTRATIVE PROFESSIONAL	12	NATIVE AMERICAN TRIBAL MANAGEMENT	13
LIBERAL ARTS - ASSOCIATE OF ARTS	36	NATURAL RESOURCES TECHNICIAN	6
LIBERAL ARTS - ASSOCIATE OF SCIENCE	36	NETWORK ENTERPRISE ADMINISTRATOR	25
LIBRARY AND INFORMATION SERVICES	15	NEURODIAGNOSTIC TECHNOLOGIST	18
LINUX SYSTEM ADMINISTRATOR	25	NONPROFIT PROFESSIONAL	13
LIVESTOCK TECHNICIAN	7	NUCLEAR TECHNOLOGY	32
MACHINE TOOL OPERATION	29	NURSING - ASSOCIATE DEGREE	18
MACHINE TOOL OPERATOR	29	NURSING ASSISTANT	19
MACHINE TOOL OPERATOR (DOC)	29	OCCUPATIONAL THERAPY ASSISTANT	18
MACHINE TOOL TECHNICIAN	28	OFFICE ASSISTANT	13
MACHINE TOOLING TECHNICS	28	OFFICE SUPPORT SPECIALIST	13
MANAGEMENT TRAINEE	13	OFFICE TECHNOLOGY ASSISTANT	13
MANUFACTURING BASICS	33	OPHTHALMIC MEDICAL ASSISTANT	19
MANUFACTURING ENGINEERING TECHNOLOGY	32	OPTOMETRIC TECHNICIAN	19
	52		1 /

ORGANIZATIONAL LEADERSHIP	13
OUTDOOR POWER EQUIPMENT TECHNICIAN	35
PARALEGAL	27
PARALEGAL POST-BACCALAUREATE	27
PARALEGAL STUDIES	27
PARAMEDIC	27
PARAMEDIC TECHNICIAN	27
PATIENT SERVICE SPECIALIST	19
PHARMACY SERVICES MANAGEMENT	18
PHARMACY TECHNICIAN	19
PHLEBOTOMIST/SPECIMEN PROCESSOR	
PHLEBOTOMY TECHNICIAN	19
PHOTOGRAPHY	19
PHOTOGRAPHY	11
	11
PHYSICAL THERAPIST ASSISTANT	18
POWER ENGINEERING & BOILER OPERATOR	9
POWER PLANT MECHANIC	35
POWER PLANT MECHANIC	35
PRACTICAL NURSING	19
PRECISION AGRICULTURE TECHNICIAN	7
PRECISION AGRONOMY MANAGEMENT	6
PREPARATORY PLUMBING	9
PRINTING	11
PRINTING & PUBLISHING	11
PROCESS TECHNICIAN	33
PRODUCTION ARTIST	11
PRODUCTION WELDING	29
PROFESSIONAL COMMUNICATIONS	11
PROJECT MANAGEMENT	13
PROJECT MANAGEMENT	13
PROTOTYPE & DESIGN TECHNICIAN	8
QUALITY ASSURANCE TECHNICIAN	32
QUALITY ENGINEERING TECHNOLOGY	32
QUALITY MANAGEMENT	12
QUALITY MANUFACTURING	33
QUALITY PROCESS IMPROVEMENT	33
RADIOGRAPHY	19
REAL ESTATE	31
REAL ESTATE BROKER ASSOCIATE	31
RECEPTIONIST	13
REFRIGERATION, AIR COND & HEATING SERVICE TECH	9
RENAL DIALYSIS	19
RENAL DIALYSIS TECHNICIAN	19
RENEWABLE ENERGY	9
RENEWABLE ENERGY TECHNICIAN	8
RESIDENTIAL BUILDING	9
RESIDENTIAL BUILDING CONSTRUCTION	9
RESIDENTIAL CONSTRUCTION	9
RESPIRATORY THERAPIST	18
RESTAURANT MANAGEMENT	
RETAIL MARKETING SPECIALIST	21
RISK MANAGEMENT & INSURANCE	31
	17
SAFETY ENGINEERING TECHNOLOGY	28
SALES MANAGEMENT	31
SALES REPRESENTATIVE	31
SALES SPECIALIST	31
SECURITY AND ASSET PROTECTION	27
SECURITY AND CORRECTIONS	27
SMALL BUSINESS ENTREPRENEURSHIP	12
SMALL BUSINESS ENTREPRENEURSHIP	13
SOCIAL MEDIA STRATEGIST	25

SOLAR ENERGY TECHNOLOGY	8
SPECIAL EVENT MANAGEMENT	21
SUBSTANCE ABUSE COUNSELOR EDUCATION	23
SUBSTANCE USE DISORDER COUNSELING	23
SUPPLY CHAIN ASSISTANT	35
SUPPLY CHAIN MANAGEMENT	34
SUPPLY MANAGEMENT	35
SURGICAL TECHNOLOGIST	19
SURGICAL TECHNOLOGY	18
SUSTAINABLE FOOD & AGRICULTURE SYSTEMS	6
TECHNICAL STUDIES-JOURNEY WORKER	36
TELEVISION & VIDEO PRODUCTION	11
TELEVISION AND VIDEO FIELD PRODUCTION ASSISTANT	11
TELEVISION AND VIDEO STUDIO PRODUCTION ASSISTANT	11
THERAPEUTIC MASSAGE	19
THERAPEUTIC MASSAGE	19
TOOL AND DIE MAKING	28
TOOL AND DIE TECHNICIAN	29
TRANSPORTATION - LOGISTICS	31
TRUCK DRIVING	35
UNITY DEVELOPER	25
UTILITIES ENGINEERING TECHNOLOGY	32
UTILITY CONSTRUCTION INSTALLER	9
VEHICLE REFINISHING & REPAIR TECHNOLOGY VETERINARY SCIENCE	34
VETERINARY TECHNICIAN	6
VIDEO PRODUCTION	6 11
VISUAL COMMUNICATION	11
WATER QUALITY TECHNOLOGY	7
WEB & DIGITAL MEDIA DESIGN	11
WEB DESIGN	25
WELDING	29
WELDING & METAL FABRICATION ADV MANUFACTURING TECH	28
WELDING FABRICATION	28
WELDING FABRICATION AND ROBOTICS	28
WELDING ROBOTIC OPERATION	29
WELDING TECHNICIAN	29
WELDING/MAINTENANCE & FABRICATION	29
WELDING/METAL FAB TECHNICIAN	28
WELLNESS & HEALTH PROMOTION	18
WILDLAND FIREFIGHTER	6
WIND ENERGY TECHNOLOGY	6
WOOD MANUFACTURING TECHNOLOGY	29
WOOD SCIENCE	28
WOOD TECH	9
WOOD TECHNOLOGY	29



BLACKHAWK blackhawk.edu

CHIPPEWA VALLEY cvtc.edu

FOX VALLEY fvtc.edu

GATEWAY gtc.edu

LAKESHORE gotoltc.edu

MADISON COLLEGE madisoncollege.edu

MILWAUKEE AREA matc.edu matc.edu

MORAINE PARK morainepark.edu

NICOLET COLLEGE nicoletcollege.edu

NORTHCENTRAL ntc.edu

NORTHEAST WISCONSIN nwtc.edu

SOUTHWEST TECH swtc.edu

WAUKESHA COUNTY wctc.edu

WESTERN westerntc.edu

WISCONSIN INDIANHEAD witc.edu

EXPLORE PROGRAM AND CAREER OPTIONS ONLINE AT:

WISCONSIN TECHNICAL COLLEGES

wistechcolleges.org