

## www.fvtc.edu

# Technology Tips for High School Dual Credit Instructors

#### What is my user name (or User ID)?

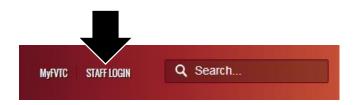
- Your user name is a combination of the letters "ext" (stands for external) & eight characters of your last name.
- For example, John Van Handel might use: ext.vanhande for his user name.

#### What is my password? How do I set it?

- Currently, you need to call the FVTC Helpdesk to set your password: 920-735-5644.
- We are working on future functionality to let you reset your own password via the web.

#### How do I find where to go for stuff for FVTC?

- Go to our main website: fvtc.edu.
- Click on the **Staff Login** link in the top right corner.
- Under that you'll see links for MyFVTC Account and for Blackboard.



#### What is MyFVTC Account?

- MyFVTC Account is mostly used by you to enter grades in our system.
- You sign in with your user name and password (see above).

#### What is Blackboard?

- **Blackboard** is our online learning system, where class content is stored (not all class have access). Both students and teachers are able to access this content and communicate via the system.
- It is similar to PowerSchool or Infinite Campus which you may have at your district.
- You sign in with your user name and password (see above).

### What is MyTraining?

- MyTraining is where your students sign up for Transcripted Credit Classes.
- It is found by going to our website: fvtc.edu.
- Hover over the Training & Services tab.
- Find MyTraining in the lower corner of the flare out menu.





# www.fvtc.edu

# Technology Tips for High School Dual Credit Instructors

#### How do my students reset passwords for his/her student ID?

- If your student does NOT know his/her student id: Call the Helpdesk: 920-735-5644.
- If your student **DOES know** his/her student id:
  - Go to MyTraining.
  - Click on Identify Your Account and reset the password.

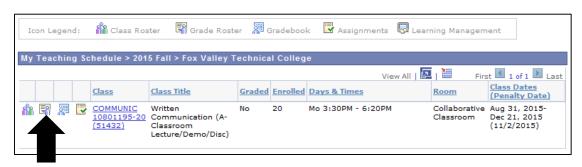
Identify Your Account

My Schedule

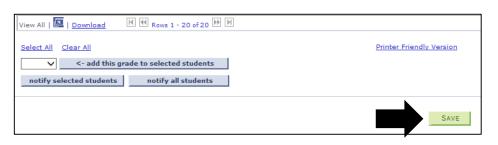
View your class and exam schedules.

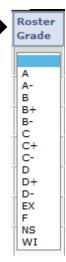
#### How do I enter grades?

- Go to the MyFVTC Account button.
- Log in with your user name and password.
- Then click on the My Schedule link.
- Look for the **Grade Roster** icon.
  - NOTE: That is a legend at the top! Use the icons on the right side of the page.



- Enter the grade for the student under the Roster Grade column heading.
- Make sure to click Save at the bottom of the page when complete.





### **Key Numbers**

**Tess Woods** 920-735-2563 Roster, Access, Enrollment, Grading Issues

Brian Buss920-735-5792MyTraining, Grading IssuesFVTC Helpdesk920-735-5644Passwords, Account Issues

(Press "1" and identify yourself as a "High School Dual Credit Teacher")